



# **Economic Adviser**

Macro Research

March 2025 ♦ Date of issue: 28 February 2025



### Contents

Special: Who's next? Trump also threatens the EU with tariffs	3
Trump's return: Barrage of executive orders, disruption of the established order	3
The year of tariffs – trade war or deals?	3
EU-US trade: a relationship of mutual interest	3
Trump determines the agenda – how can and should the EU respond to tariff threats?	4
USA: Is a demand slowdown on the horizon?	5
Is a demand slowdown on the horizon?	5
10-year US Treasury yields move into focus	5
The Fed plays for time	6
Euroland: Debates in the ECB's Governing Council intensify	7
$Moderately\ improved\ economic\ sentiment-pressures\ mount\ for\ France's\ services\ sector$	7
Inflation holds above 2.0 percent in January – slowdown in wage growth	7
ECB to continue easing in March – first cracks in the Governing Council's unity	8
Germany: The election campaign is over!	9
Federal elections: Signs are that CDU/CSU and SPD will form a coalition	9
Fiscal situation presents the incoming federal government with daunting decisions	9
Economic sentiment – companies (still) in wait-and-see mode	10
Switzerland: Economy posts solid growth in Q4	11
Swiss economy grows by 0.9 percent in 2024 – moderate growth expected to continue	
Inflation continues to recede	11
Japan: Is the yen already turning the corner?	12
Is the yen already turning the corner?	12
The BoJ's cautious approach to key-rate hikes	
Words over deeds	12
China: Trade collision course gains momentum	13
Industrial economy slows amid the growing frictions with Washington	13
'Two  Sessions'  meeting  in  March  with  likely  focus  on  the  domestic  market  and  fiscal  leeway	
PBOC maintains its support for the renminbi	13
Britain: For now, it's "business as usual"	14
Positive new year boost for the CPI	14
MPC comfortable with rate cuts	
Warm words for the British	14
Portfolio strategies	15

Yield curve, Euroland	15
Portfolio strategies	16
International yield curve: 3-month & 12-month horizons	16
Portfolio strategies	17
Stock market strategy; 3-month, 6-month & 12-month horizons	17
Overview of forecasts	18

# Special: Who's next? Trump also threatens the EU with tariffs

Analyst: Christian Lips, Chief Economist

#### Trump's return: Barrage of executive orders, disruption of the established order

The early weeks of Donald Trump's second term in the White House were marked by a veritable barrage of presidential executive orders, which significantly disrupted both domestic and foreign policy norms, shaking the established order and challenging long-held assumptions. This month, in particular, appears to signal a turning point in the historically close transatlantic partnership. The gravity of the situation became unmistakably clear when the U.S., alongside Eritrea, Belarus, Mali, North Korea, Sudan and Russia, blocked a UN resolution condemning Russia's aggression. Trump's recent comments on Russia's three-year-long war against Ukraine, coupled with Vice President J.D. Vance's remarks at the Munich Security Conference, suggest tectonic shifts in geopolitics with profound implications for Europe's security architecture.

Friedrich Merz, Germany's newly designated chancellor and a staunch transatlanticist, raised eyebrows on federal election night by stating, "The interventions from Washington were no less dramatic, drastic and ultimately outrageous than those we've seen from Moscow." He emphasized that his top priority would be to help Europe "step by step achieve independence from the United States." This underscores the rapid erosion of trust in the U.S. as a reliable partner. At the same time, it highlights the urgent need for a fiscal policy overhaul, a topic now being hotly debated in Germany post-election (see pages 9 & 10).

#### The year of tariffs - trade war or deals?

Trump's new tariff threats and decisions must be viewed within the context of these geopolitical shifts. Tariffs, a favourite tool of Trump's, have quickly returned to the forefront of his considerations. He imposed 25 percent tariffs on Mexico and Canada - partners in what he once called the "best trade deal ever," namely the USMCA - only to suspend them shortly afterwards in exchange for concessions such as border controls. Moreover, Trump intends imposing tariffs of 10 or indeed 20 percent on Chinese imports, prompting Beijing to retaliate with counter-tariffs and restrictions on rare-earth exports. He withdrew threats of steep tariffs on Colombia after its government agreed to assist with migrant repatriation. Additionally, Trump has revived the 25 percent tariffs on steel and aluminium imports first introduced during his initial term. The cases of Mexico, Canada, and especially Colombia demonstrate that Trump's tariff threats are not always followed through. Often, they serve as leverage to secure deals with far milder consequences, though the ultimate effectiveness of this strategy naturally remains to be seen. In these instances, tariffs appear to represent the upper limit of demands, which can then be negotiated downwards. China, however, is likely a different story, where initial tariffs of 10 percent may serve as a starting point – and potentially a floor – rather than a ceiling. Given Trump's fixation on bilateral trade deficits, it is almost inevitable that the EU will soon become the next target of his tariff policy. Initial threats of higher tariffs on EU goods in general, specifically vehicles and pharmaceuticals, have already been floated.

#### EU-US trade: a relationship of mutual interest

The trade relations between the USA and the EU are both extensive and mutually beneficial, yet they risk being undermined by escalating tariffs. The accusation of a large bilateral trade deficit is misleading. While it is true that the EU traditionally runs a surplus in goods trade with the USA – amounting to €158 billion in 2023 – this is offset by a deficit in services trade, however, which stood at over €100 billion in the same year. This gap is rather likely to widen further, given the U.S.'s lead in the field of artificial intelligence. This near-balanced overall trade relationship underscores high complementarity and

refutes claims of unfair trade practices. The average tariff rates in bilateral trade likewise don't indicate any one-sided disadvantages for U.S. companies. While, on average, the EU imposes slightly higher tariffs on agricultural products, the average tariff (MFN) on U.S. industrial exports to the EU – which Trump sees as a particular issue – is somewhat lower than that on EU exports to the USA, however. The often-cited example of vehicle import tariffs (USA:2.5 percent vs. EU: 10 percent is undermined by the U.S.'s 25-percent tariff on light trucks ("chicken tax"), a dominant segment of its market. Moreover, accusations against the EU – specifically the ECB – of currency manipulation to the detriment of the US dollar hold little water at present.

Focussing on individual countries and sectors within the EU's single market makes little economic sense, but could be a tactic by Trump to test European unity. At the country level, Germany, Italy and Ireland would be particularly exposed due to their large bilateral surpluses in (extra-EU) goods trade (see chart). At the product level, pharmaceuticals and vehicles – already in the U.S. administration's crosshairs – are the EU's most significant surplus categories.

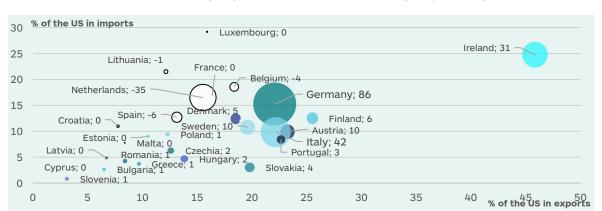


Chart: Extra-EU trade - US shares (in %) and bilateral trade balances (in % / EUR bn)

Sources: Eurostat, NORD/LB Macro Research

### Trump determines the agenda – how can and should the EU respond to tariff threats?

The EU Commission has considerable legal leeway in decision-making and can react swiftly. That said, it is not even clear whether Trump's potential imposition of tariffs on the EU is driven by (oversimplified) economic arguments or whether underlying political tensions (e.g. Ukraine, defence spending, or relations with China and/or Russia) are the true motivation. This distinction is crucial for crafting successful countermeasures and negotiation strategies, however. The risk of a tariff spiral is high, moreover, especially given Trump's threats of reciprocal tariffs – including his characterization of (import) sales taxes as trade barriers. A more promising approach would therefore be to explore the possibility of a deal. Unified and confident action by the EU is essential; after all, even Trump recognizes the advantages of the vast EU market. In response to tariffs on steel, aluminium, and other economically grounded measures, the EU is likely to impose targeted counter-tariffs on iconic U.S. products like whiskey, peanut butter, and Harley-Davidson, as it has done in the past. Moreover, leverage could also be applied in the realm of services, while there remains room for concessions on specific tariffs affecting U.S. products.

Where politically motivated tariffs are concerned, compromises outside the realm of trade policy may be necessary, but these must not come at the expense of Europe's strategic resilience. The uncertainty surrounding U.S. reliability and the true motives behind a potential tariff dispute with the EU underscores the need for Europeans to address their vulnerabilities (e.g. defence) and boost their strategic autonomy. This could involve pursuing new trade partnerships, advancing free trade agreements, and deepening the integration of the single market. Ultimately, the EU might even consider reviving talks on a bilateral free trade agreement (TTIP) with the U.S. Now it is Trump's move, but the European Union – as long as its member states avoid being divided – is far from defenceless or at the mercy of his decisions.

### USA: Is a demand slowdown on the horizon?

Analysts: Tobias Basse // Constantin Lüer

#### Is a demand slowdown on the horizon?

The revised GDP figures for the fourth quarter of 2024 held no major surprises. With an annualized growth rate of 2.3 percent, the real increase in economic growth in the USA is, as expected, somewhat weaker as against the preceding quarter, but the signs are that the country's economic activity will continue its upward trend. Private household consumption had a markedly positive effect as growth driver. Darker clouds are now gathering on the horizon, however. Indeed, preliminary January retail sales data came in unexpectedly weak, with the headline index plummeting by 0.9 percent month on month. While a rebound was expected after strong gains in previous months, the magnitude of the decline came as a surprise on the downside. The actually less volatile control group registered a marked month-on-month decline of 0.8 percent. There have undoubtedly been distortions due to the fires and weather disruptions, and a certain degree of caution is always called for when interpreting January data on retail sales, but without a clear countermovement in February (or a marked upward revision of the January data) we would find ourselves under pressure to adjust our GDP forecast for Q1/2025. The U.S. construction sector also warrants close attention in this context.

#### Chart: Interest rates in the USA



Sources: Macrobond, NORD/LB Macro Research

#### 10-year US Treasury yields move into focus

The real estate market continues to struggle, too, as evidenced by the January NAHB Housing Market Index. By mechanistic interpretation, all components were below the expansion threshold, so the problem is no longer confined to the demand side alone. Sellers are also reluctant to list properties, fearing they could lose potential profit if they sell their properties now in a softening market. Against this background, the new Treasury Secretary Scott Bessent could emerge as a beacon of hope for the U.S. real estate market. In a recent interview, he stressed the growing importance of 10-year Treasury yields. He naturally has an interest in declining yields because this would reduce the cost of refinancing the national budget. Bessent emphasized that, for the Treasury, long-term market rates are far more important than the Fed's monetary policy, as central bankers in any case have limited control over them without quantitative easing (QE) or tightening (QT). Indeed, recent trends suggest that the trajectory of the Fed Funds Target Rate appears to have decoupled from that of capital market interest rates. Rather, in Bessent's view, investor confidence is the decisive factor. At the same time, growth expectations for the economy remain key drivers of U.S. Treasury yields. For the construction sector, the link to mortgage loans for potential homeowners is naturally of utmost importance, given that yields

in the long-term government bond market and the 30-year mortgage rates generally appear to move in lockstep. A decline in Treasury yields could also quickly translate into lower mortgage rates, potentially revitalizing the housing market as well at last.

#### The Fed plays for time

Against this backdrop the Federal Reserve is playing for time, making adjustments to the benchmark interest rate unlikely in the near term. The inflation environment is currently prompting some degree of concern among the central bankers, who are evidently waiting for further data before making their next move. The FOMC, however, continues to believe that its monetary policy stance is restrictive, suggesting the next rate move will be a renewed cut – just not in March. Once the FOMC meeting concludes, Donald Trump will likely share his thoughts on the Fed's strategy almost instantly via his social media channels. Fed Chair Jerome Powell can brace himself for another round of sharp criticism!

#### Fundamental forecasts, USA

	2024	2025	2026
GDP	2.8	2.0	1.7
Private consumption	2.8	2.3	1.9
Govt. consumption	3.4	1.8	1.1
Fixed investment	4.0	2.7	2.8
Exports	3.2	2.5	2.1
Imports	5.4	3.5	2.2
Inflation	3.0	2.6	2.4
Unemployment rate <sup>1</sup>	4.0	4.5	4.4
Budget balance <sup>2</sup>	-6.9	-6.1	-5.9
Current acct. balance <sup>2</sup>	-3.6	-3.5	-3.4

Change vs previous year as percentage; <sup>1</sup> as percentage of the labour force; <sup>2</sup> as percentage of GDP

Sources: Macrobond, NORD/LB Macro Research

#### Quarterly forecasts, USA

	II/2 <b>4</b>	III/24	IV/24	I/25	11/25	
GDP qoq ann.	3.0	3.1	2.3	1.8	1.7	
GDP yoy	3.0	2.7	2.5	2.6	2.2	
Inflation yoy	3.2	2.6	2.7	2.7	2.6	

Change as percentage

Sources: Macrobond, NORD/LB Macro Research

### Interest and exchange rates, USA

	27.02.	3M	6M	12M
Fed funds target rate	4.50	4.50	4.25	3.75
3M rate	4.32	4.10	3.85	3.40
10Y Treasuries	4.26	4.35	4.15	3.70
Spread 10Y Bund	185	195	165	110
EUR in USD	1.04	1.04	1.05	1.07

Sources: Bloomberg, NORD/LB Macro Research

# Euroland: Debates in the ECB's Governing Council intensify

Analysts: Christian Lips, Chief Economist // Christian Reuter

#### Moderately improved economic sentiment - pressures mount for France's services sector

February saw economic sentiment in the eurozone with moderate improvement. The European Commission's Economic Sentiment Indicator (ESI) rose by 1.0 points to 96.3 points, though remaining below its long-term average. The modest recovery in February as month under review was primarily driven by industry and improved consumer confidence. While the ESI rose in most countries, it continues to signal subdued economic activity. Spain stands out positively, however, with sentiment indicators remaining firmly in expansionary territory despite a slight dip.

Sentiment in the services sector weakened marginally, however. The corresponding indicator edged down to 6.2 points, still suggesting growth but at a slower pace. This trend is not uniform across the eurozone. In France, purchasing managers signalled a near-dramatic contraction in services activity, with the sector's index plunging by 3.7 points to 44.5 points, firmly inside the contraction zone. This is noteworthy in that the political uncertainty in France has, at first glance, diminished. Prime Minister Bayrou succeeded where his predecessor Barnier failed, invoking Article 49.3 of the French constitution to pass the 2025 budget and subsequently surviving a no-confidence vote. That said, one swallow doesn't make a summer, and French companies evidently still perceive the government as too unstable.

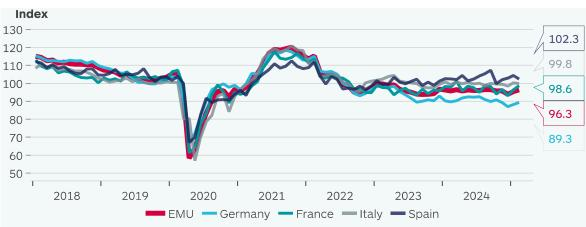


Chart: Economic sentiment remains subdued despite slight improvement

Sources: EU Commission, Macrobond, NORD/LB Macro Research

### Inflation holds above 2.0 percent in January - slowdown in wage growth

January as month under review saw the inflation rate remain unchanged at 2.5 percent yoy, and the core rate likewise stagnated at 2.7 percent yoy. Inflation in the services sector remains particularly persistent, with a year-on-year rate of 3.9 percent (previous month: 4.0 percent yoy) – a key concern for the ECB, given the sector's high labour cost share. With a certain time lag, there are currently a host of factors providing good reason to expect a slowdown in wage growth, which will gradually ease upward price pressures in core inflation. This is reflected in the fact that the ECB's negotiated wage growth indicator fell to 4.1 percent yoy in Q4/2024, significantly down from a level of 5.4 percent yoy in Q3.

#### ECB to continue easing in March - first cracks in the Governing Council's unity

We expect the ECB to continue its monetary easing in March, with a renewed 25 basis points cut to the key interest rates. The accounts of the January policy meeting revealed broad agreement that rates remain restrictive even after the most recent rate cut. However, as expected, the almost demonstrative unity in the Governing Council over a long period of time is beginning to show initial cracks as the key rates approach neutral territory. Isabel Schnabel, a rather hawkish member of the ECB's Executive Board, has floated the idea of soon pausing or slowing the pace of cuts, arguing that, as she sees it, rates may no longer be considered restrictive after the March decision. This is based on the wide range of estimates for the so-called neutral rate (r\*), currently placed between 1.75 and 2.25 percent in nominal terms. Accordingly, the upper end of this range would soon be reached. However, Greek Governing Council member Stournaras promptly contradicted a number of Schnabel's key arguments. So, what happens next? The uncertainty around the neutral rate on the one hand supports a gradual approach to rate cuts, thus aligning with the ECB's current strategy. On the other, it also highlights the limitations of relying on the theoretical concept of the neutral rate for real-time monetary policy decisions. Against this background, it is advisable for the ECB to continue aligning interest rate policy to the macroeconomic data that becomes available from one meeting to the next. The further path will also depend on Trump's tariff strategy and potential changes in fiscal policy. In this respect, the discussion among the Governing Council's members suggests that there are two conceivable possibilities: either a slight slowing down of the pace of interest rate cuts from March (fading out), or maintaining the current pace. By autumn, however, the deposit rate will likely have reached its terminal level of 2.00 percent in any case.

#### Fundamental forecasts, Euroland

	2024	2025	2026
GDP	0.7	1.0	1.3
Private consumption	1.0	1.6	1.6
Govt. consumption	2.3	1.5	1.4
Fixed investment	-2.1	2.3	3.7
Net exports <sup>1</sup>	0.4	-1.0	-0.5
Inflation	2.4	2.3	1.9
Unemployment rate <sup>2</sup>	6.4	6.4	6.3
Budget balance <sup>3</sup>	-2.9	-3.0	-2.8
Current account balance <sup>3</sup>	2.8	2.3	2.0

Change vs previous year as percentage,  $^1$  as contribution to GDP growth;  $^2$  as percentage of the labour force;  $^3$  as percentage of GDP Sources: Macrobond, NORD/LB Macro Research

#### Quarterly forecasts, Euroland

	11/24	III/24	IV/24	1/25	II/25
GDP sa qoq	0.2	0.4	0.1	0.2	0.3
GDP sa yoy	0.5	0.9	0.9	0.9	1.0
Inflation yoy	2.5	2.2	2.2	2.4	2.4

Change as percentage

Sources: Macrobond, NORD/LB Macro Research

#### Interest rates, Euroland

	27.02.	3M	6M	12M
Repo rate ECB	2.75	2.25	2.00	2.00
3M rate	2.49	2.10	2.00	2.00
10Y Bund	2.41	2.40	2.50	2.60

Sources: Bloomberg, NORD/LB Macro Research

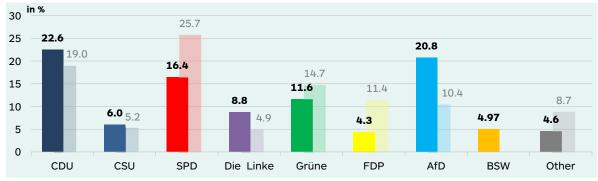
### Germany: The election campaign is over!

Analysts: Christian Lips, Chief Economist // Valentin Jansen

#### Federal elections: Signs are that CDU/CSU and SPD will form a coalition

The outcome of Germany's federal elections on February 23rd came as little surprise. With the exception of a last-minute surge by the Left Party (Die Linke), the results closely mirrored pre-election polls. While the so-called "traffic light" coalition parties – the Social Democrats (SPD), Greens, and Free Democrats (FDP) – each saw significant drops in support, with the FDP even failing to clear the 5-percent threshold for parliamentary representation for the second time since 2013. The conservative alliance of Christian Democratic Union (CDU) and Christian Social Union (CSU) gained ground and emerged victorious. Friedrich Merz, the CDU leader, now needs only one coalition partner to secure the chancellorship. However, the SPD remains his sole realistic option, necessitating a high degree of compromise in negotiations. Although the new Bundestag will be comprised of just five parliamentary groups, the fragmentation of the political landscape has intensified further (see chart). Of particular concern is the deepening polarization, underscored by the far-right Alternative for Germany (AfD) doubling its share of the vote compared to 2021. This trend not only narrows the political leeway for the centrist parties but could also bind the future coalition closer together in pursuit of a comprehensive reform agenda.

Chart: 2025 federal election results (proportions of second votes) – fragmentation and polarization



Sources: The Federal Returning Officer (2025), NORD/LB Macro Research

### Fiscal situation presents the incoming federal government with daunting decisions

In 2024, the general government deficit rose to €118.8 billion, marking an increase of €15 billion compared to the previous year. This pushed the deficit ratio to 2.8 percent of GDP, up from 2.5 percent in 2023. In contrast to the trend at the federal level, the deficits of Germany's states tripled to €27.3 billion, and municipal deficits swelled to €18.6 billion. The incoming government will take office amid a challenging fiscal environment, tasked with closing a significant budget gap for 2025 while addressing pressing investment needs in infrastructure and defence, exacerbated by shifting geopolitical realities and years of underinvestment. This implicit government debt (consumption bias), built up over years, has not been prevented by the current debt brake rules, underscoring the fundamental need for reform.

Against this fiscal backdrop, the incoming administration faces tough choices. The strained budgetary situation leaves little leeway for the tax cuts pledged by the CDU/CSU during the election campaign, which, if fully implemented, would result in additional revenue shortfalls of €90-100 billion. Shortly after the election, the CDU/CSU reportedly initiated talks with the SPD, Greens, and FDP about, among other topics, establishing a new €200 billion special fund for defence expenditure, equating to around 4.6 percent of GDP. Such a fund would be difficult to manage within the limits of the current budget. However, creating a special fund or amending the constitutional debt brake will be harder in the new legislative period, as CDU/CSU and SPD, even with the Greens' support, will lack the required two-thirds

majority in the new Bundestag. This would also necessitate the support of the Left Party (which is opposed to any increase in military spending). That said, the idea of pushing through a special fund with the outgoing Bundestag is fraught with complications. On the one hand, the likely future coalition partners could come under pressure from a democratic theory standpoint if, after the elections, the current Bundestag were to quickly take far-reaching decisions that had been previously rejected by CDU/CSU before the elections. On the other hand, the SPD is aware of its strong negotiating position and, from a game-theoretical perspective, is unlikely to see any reason to clear the table of key issues and thus, as it were, of bargaining chips before the coalition negotiations have even begun. While the Left Party is not likely to give its consent to a special fund for the German Armed Forces in the new Bundestag, there is likely to be resistance in parts of the Union to a reform of the federal debt brake. Against this background, a plausible scenario could involve a special fund for infrastructure investment and a relaxation of the debt brake at the state level, thus also freeing up federal resources for higher defence spending. Simultaneously, incentives towards expanding production capacities would be crucial.

#### Economic sentiment - companies (still) in wait-and-see mode

The survey-based leading indicators in February did not yet reflect the outcome of the federal election. While the sentix and ZEW surveys, as well as the PMIs, suggested a slight uptick in economic momentum, the ifo Business Climate Index remained unchanged at 85.2 points in February, though the expectations component improved marginally.

The election results present an ambivalent outlook for economic sentiment. While a CDU/CSU-SPD coalition points to a stable government for the full legislative term, the opposition is dominated by strengthened parties on the extreme Right and Left of the political spectrum, whose support would indeed be needed for constitutional changes. No matter what measures it seeks to implement, the new government will face populist crossfire from both the AfD and the Left Party, making life difficult for the incoming administration. Against this backdrop, a swift boost in sentiment and economic activity appears unlikely in the near term.

#### Fundamental forecasts, Germany

	2024	2025	2026
GDP	-0.2	0.2	1.1
Private consumption	0.3	0.9	1.5
Govt. consumption	3.5	1.9	1.4
Fixed investment	-2.7	0.3	2.7
Exports	-1.1	-1.3	1.4
Imports	0.2	2.8	2.9
Net exports <sup>1</sup>	-0.5	-1.6	-0.6
Inflation <sup>2</sup>	2.5	2.3	2.0
Unemployment rate <sup>3</sup>	6.0	6.3	6.1
Budget balance <sup>4</sup>	-2.8	-2.6	-2.2
Current account balance <sup>4</sup>	5.8	5.3	5.0

Change vs previous year as percentage,  $^1$ as contribution to GDP growth;  $^2$ HICP;  $^3$ as percentage of the civil labour force (Federal Employment Office definition);  $^4$  as percentage of GDP

#### Quarterly forecasts, Germany

	11/24	III/24	IV/24	1/25	11/25
GDP sa qoq	-0.3	0.1	-0.2	0.2	0.2
GDP nsa yoy	0.1	0.1	-0.4	-0.4	-0.3
Inflation yoy	2.6	2.2	2.5	2.7	2.2

Change as percentage

Sources: Macrobond, NORD/LB Macro Research

### Switzerland: Economy posts solid growth in Q4

Analyst: Christian Reuter

#### Swiss economy grows by 0.9 percent in 2024 - moderate growth expected to continue

Switzerland's GDP grew by 0.5 percent qoq in Q4/2024 (real, seasonally and sport-event adjusted). This makes for a growth figure of 0.9 percent yoy for 2024 as a whole – falling short of the previous year's 1.2 percent yoy and remaining below potential. Growth was driven roughly equally by the industrial and services sectors, with both consumption and investment contributing on the expenditure side. In the industrial sector, the chemical and pharmaceutical industry stands out as a key growth driver, particularly buoyed by a significant expansion in exports. In contrast, other manufacturing sectors continued to struggle with stagnation, a trend now in its second year. Revenue in typically cyclical industries, such as metals and machinery, remained weak while, on the other hand, growth in the services sector was broadly distributed, with tourism once again emerging as a key engine. Overnight stays reached record levels in 2024, with a complete recovery in the number of foreign visitors after the COVID-induced slump, surpassing the pre-pandemic level in 2019. Presently available data are not pointing to any acceleration in economic growth for the current quarter. The Swiss Economic Sentiment Index and the KOF barometer continued their sideways movement around or slightly below the zero mark in January. The industry PMI fell to 47.5 points, moving further away from the 50-point growth threshold. Moreover, KOF survey results revealed that 60 percent of industrial companies reported underutilized capacity at the start of the year, up from early 2021 levels. In foreign trade, January saw a rebound in exports of chemical and pharmaceutical products, continuing the erratic trends of 2024. Exports of machinery, electronics, and watches posted gains, though these may reflect pull-forward effects ahead of potential US tariff policy changes. Sentiment in the services sector is somewhat brighter. The current low inflation rate, a sound labour market and the recovery in consumer sentiment provide good reason to expect domestic demand to remain a mainstay of the economy. Barring the persistently high geopolitical risks, the Swiss economy looks set to continue its gradual upward trajectory.

#### Inflation continues to recede

Inflation appears to be stabilizing at low levels. The national consumer price index (LIK) fell by 0.1 percent mom in January, with the annual rate up by 0.4 percent yoy. Core inflation, excluding fresh and seasonal products, energy and fuels, accelerated somewhat from 0.7 to 0.9 percent yoy. The SNB appears somewhat uneasy about the recent figures. It once again addressed its monetary policy tools, emphasizing the role of the exchange rate and reaffirming its commitment to price stability. The central bank signalled its readiness to even push the policy rate into negative territory if necessary, with a particular focus on the exchange rate of the Swiss franc. While having stabilized at around 0.94 against the euro since the beginning of the year, it remains historically high, especially as safe-haven effects are expected to intensify amid the looming international trade war.

Fundamental forecasts\*, Switzerland

Interest and exchange rates, Switzerland

	2024	2025	2026		27.02.	3M	6M	12M
GDP	0.9	1.5	1.6	SNB policy rate	0.50	0.25	0.00	0.00
Inflation (CPI)	1.1	0.2	0.4	3M rate	0.24	0.00	0.00	0.10
Unemployment rate <sup>1</sup>	2.4	2.7	2.8	10Y	0.43	0.40	0.35	0.45
Budget balance <sup>2</sup>	0.4	0.4	0.3	Spread 10Y Bund	-198	-200	-215	-215
Current account bal. <sup>2</sup>	6.9	6.0	6.0	EUR in CHF	0.94	0.93	0.93	0.93

 $<sup>^{\</sup>star}$  Change vs previous year as percentage;  $^{1}$  as percentage of the labour force,  $^{2}$  as percentage of GDP

Sources: Macrobond, Bloomberg, NORD/LB Macro Research

### Japan: Is the yen already turning the corner?

Analyst: Tobias Basse

#### Is the yen already turning the corner?

The Japanese yen has in the meantime come under significant pressure, with the currency actually nearing the mark of JPY 160 per USD mark at the start of 2025. This sharp depreciation has sparked various concerns in Tokyo, one of which being that the yen's marked weakness against the US dollar could embolden Donald Trump to adopt a more aggressive tariff policy towards Japan, posing a substantial challenge for the country's export-driven economy. The Bank of Japan raised its benchmark interest rate by 25 basis points right at the start of the new year, a move likely aimed at addressing these concerns. Donald Trump recently held what appears to have been a highly productive meeting with Japan's Prime Minister, Shigeru Ishiba. Following the talks, Ishiba appeared almost remarkably confident in the possibility of reaching a mutually beneficial solution with Washington. Most recent press reports from Japan suggest that Tokyo is, for example, considering significant purchases of US military equipment. The meeting between Ishiba and Trump apparently included specific discussions about Tokyo ordering military transport aircraft, likely involving the C-17, the production of which was discontinued by Boeing in 2015, however.

#### The BoJ's cautious approach to key-rate hikes

Japan's once-notorious deflation fears have clearly receded into the background. In fact, financial markets are now expressing some concerns about inflation rates already being too high. A slightly stronger yen could naturally help in this regard as well. Consequently, the central bankers in Tokyo will be looking to raise the key rate further, albeit very cautiously.

#### Words over deeds

Against this background we are not reckoning with any concrete rate adjustments in March. In the interests of supporting the yen, the central bankers will likely restrict themselves to fairly hawkish rhetoric for the time being. Only after very clear indications in the direction of imminent rate hikes can we expect to see the BoJ ultimately take concrete action. In the coming months, therefore, the BoJ's strategy may well be characterized by an abundance of talk and a scarcity of action. The central bank will inevitably need to adjust interest rates upward, however, though there should be no expectations at this point of that taking place all too aggressively – a view the FX market appears to quite clearly share at the present time.

Fundamental forecasts\*, Japan

	2024	2025	2026
GDP	0.1	1.2	1.0
Inflation	2.7	2.8	2.1
Unemployment rate <sup>1</sup>	2.5	2.4	2.3
Budget balance <sup>2</sup>	-2.4	-3.6	-3.0
Current account bal. <sup>2</sup>	4.8	4.2	4.0

<sup>\*</sup> Change vs previous year as percentage;

Sources: Macrobond, Bloomberg, NORD/LB Macro Research

Interest and exchange rates, Japan

	27.02.	зм	6M	12M
Key rate	0.50	0.50	0.75	1.00
3M rate	0.79	0.80	0.90	1.10
10Y	0.66	1.40	1.50	1.60
Spread 10Y Bund	-175	-100	-100	-100
EUR in JPY	156	156	152	149
USD in JPY	150	150	145	139

 $<sup>^{\</sup>rm 1}$  as percentage of the labour force;  $^{\rm 2}$  as percentage of GDP

### China: Trade collision course gains momentum

Analyst: Valentin Jansen

#### Industrial economy slows amid the growing frictions with Washington

January saw China's industrial economy suffer a renewed setback, with the Caixin Manufacturing PMI dropping to 50.1 points, marking the second consecutive setback. This places the index just barely in expansionary territory at the start of the year. The predominantly export-oriented companies in southern China represented in the index had benefited before the turn of the year from pull-forward effects in foreign trade with the USA, which made for an unexpectedly strong boost to GDP growth in Q4/2024. However, these one-off effects have come to an abrupt halt amid the deteriorating relations between Washington and Beijing since Donald Trump took office. Moreover, they are expected to weigh on 2025 growth statistics. The officially conducted PMI, which primarily reflects state-guided sectors in northern China, fell to 49.1 and thus back below the expansion threshold after three months of upward momentum, further underscoring the slowdown in China's industrial economy.

'Two Sessions' meeting in March with likely focus on the domestic market and fiscal leeway In early March, China's National People's Congress and the Chinese People's Political Consultative Conference will, as is customary, convene their meetings in separate sessions, known collectively as the 'Two Sessions' meeting. Government circles have already set priorities in the run-up to the event. Given the escalating tensions with the USA, the topic of bolstering the domestic market will move centre stage. We therefore expect to see measures to stimulate household consumption, similar to those introduced in the second half of 2024, maintained or even expanded. This comes as weak domestic demand has kept price growth subdued for nearly two years, with inflation in 2024 barely above zero. Against this backdrop, the Two Sessions meeting is expected to signal a shift away from Beijing's previous – and largely missed – 3-percent inflation target. Meanwhile, the growth target of "around 5 percent" is unlikely to change significantly, as Beijing will be looking to signal economic stability, particularly in this pivotal year. Moreover, policymakers will be looking to expand their fiscal leeway by way of a higher deficit target (effectively increasing borrowing capacity) to make for much-needed growth stimuli and capacities to cushion the impact of potential trade disruptions with the United States.

#### PBOC maintains its support for the renminbi

With interest rate differentials between the USA and China likely to widen further this year, the renminbi faces a certain degree of structural depreciation pressure. In response to Washington's trade policy plans, which favour a stronger dollar, the People's Bank of China has signalled its ongoing support for the renminbi. In February, the central bank oriented itself more closely to the mark of 7.17 to the USD in the daily yuan fixing. Additionally, the issuance of offshore yuan-denominated bonds, which had already taken place in January, was repeated in February with a volume equivalent to USD 8.2 billion to counter the depreciation pressure on the offshore yuan.

Fundamental forecasts\*, China

	2024	2025	2026
BIP	5.0	4.5	4.3
Inflation	0.2	0.8	1.3
Unemployment rate <sup>1</sup>	5.1	5.1	5.1
Budget balance <sup>2</sup>	-7.4	-5.5	-5.7
Current account bal. <sup>2</sup>	1.4	1.3	1.0

<sup>\*</sup> Change vs previous year as percentage

Interest and exchange rates, China

	_			
	27.02.	3M	6M	12M
Deposit rate	1.50	1.50	1.50	1.50
3M SHIBOR	1.89	1.50	1.45	1.45
10Y	1.80	1.70	1.65	1.65
Spread 10Y Bund	-61	-70	-85	-95
EUR in CNY	7.59	7.64	7.77	7.92
USD in CNY	7.29	7.35	7.40	7.40

<sup>&</sup>lt;sup>1</sup> as percentage of the labour force, <sup>2</sup> as percentage of GDP Sources: Macrobond, Bloomberg, NORD/LB Macro Research

### Britain: For now, it's "business as usual"

Analyst: Constantin Lüer

#### Positive new year boost for the CPI

January saw inflationary momentum ease as expected, with the headline rate declining by 0.1 percent month-on-month. While the annual rate literally leapt from 2.5 to 3.0 percent yoy, this spike is largely insignificant. As we had previously anticipated, this is merely a statistical effect resulting from the low January 2024 figure of -0.6 percent mom dropping out of the calculation. A similar pattern will occur in February and March, when the in each case high month-on-month rates of 0.6 percent from the previous year also fall out of the annual comparison. As a result, the annual inflation rate – critical for monetary policy – is expected to decline again, though it may experience a temporary uptick around midyear. Worthy of note is the trend in the core inflation rate, which in January fell more sharply than the headline rate, dropping by 0.3 percent mom. For the Bank of England, these figures at any rate provide no immediate reason to delay cutting interest rates.

#### MPC comfortable with rate cuts

The Bank of England's Monetary Policy Committee, too, anticipates a temporary rise in inflation. Recent forecasts suggest inflation could climb to 3.7 percent yoy by Q3/2025. Despite this, the MPC resolved to cut the benchmark interest rate – the Bank Rate – by 25 basis points in its February meeting. Overall, the committee's members view the BoE's current strategy as sufficiently restrictive, with the prospective real interest rate level leaving ample room for further cuts, even if inflation rises temporarily – with potential trade disruptions already factored in. There are namely grounds for optimism that the UK may be largely spared from punitive tariffs.

#### Warm words for the British

While Elon Musk's sharp attacks on PM Starmer backfired, sparking a dispute with his political opponents, Trump says that he and Starmer get along well. The US president noted that there is "a very good chance" that his country and the UK would reach an agreement. Trump is also likely to be receptive to Britain's ambitions in security policy. While warm words should not be mistaken for concrete policy, the signs look relatively favourable for the UK. If trade disputes in Europe remain confined to the EU and do not spill over to Britain, the UK economy could quite well stand to benefit. Given that the US administration's concerns are primarily focused on manufacturing sectors, the service-oriented UK economy might escape unscathed – a possibility hinted at by several high-ranking voices in recent months.

Fundamental forecasts\*, Britain

	2024	2025	2026
GDP	0.9	1.1	1.4
Inflation (CPI)	2.5	2.7	2.3
Unemployment rate <sup>1</sup>	4.3	4.5	4.6
Budget balance <sup>2</sup>	-4.5	-3.8	-3.4
Current account bal. <sup>2</sup>	-2.6	-2.9	-2.9

<sup>\*</sup> Change vs previous year as percentage

Sources: Macrobond, Bloomberg, NORD/LB Macro Research

Interest and exchange rates, Britain

	27.02.	зм	6M	12M
Repo rate	4.50	4.25	4.00	3.75
3M rate	4.42	4.10	3.95	3.65
10Y	4.51	4.40	4.25	4.10
Spread 10Y Bund	210	200	175	150
EUR in GBP	0.83	0.83	0.83	0.83
GBP in USD	1.26	1.25	1.27	1.29

 $<sup>^{\</sup>rm 1}$  as percentage of the labour force,  $^{\rm 2}$  as percentage of GDP

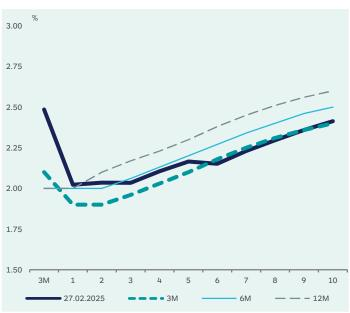
# Portfolio strategies Yield curve, Euroland

#### Yields and forecasts (Bunds/Swap)

Yields	s (in %)	NORD/LB for	ecasts for ho	rizons
	27.02.2025	3M	6M	12M
3M	2.49	2.10	2.00	2.00
1Y	2.02	1.90	2.00	2.00
2Y	2.04	1.90	2.00	2.10
3Y	2.03	1.96	2.06	2.17
4Y	2.11	2.03	2.13	2.23
5Y	2.17	2.10	2.20	2.30
6Y	2.15	2.18	2.27	2.38
7Y	2.23	2.25	2.34	2.45
8Y	2.30	2.31	2.40	2.51
9Y	2.36	2.36	2.46	2.56
10Y	2.41	2.40	2.50	2.60
2Y (Swap)	2.16	2.05	2.15	2.25
5Y (Swap)	2.22	2.20	2.30	2.40
10Y (Swap)	2.35	2.40	2.50	2.60

Sources: Bloomberg, NORD/LB Macro Research

#### Yield curve forecasts (Bunds)



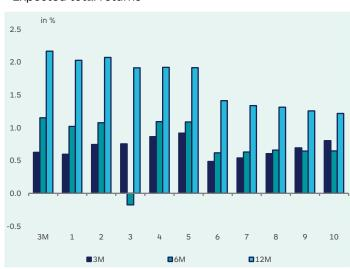
Sources: Bloomberg, NORD/LB Macro Research

#### Forecasts and total returns

	Total returns	s (in %) for horizons	
	3M	6M	12M
3M	0.62	1.15	2.16
1Y	0.59	1.02	2.02
2Y	0.74	1.07	2.07
3Y	0.75	-0.18	1.91
4Y	0.86	1.09	1.92
5Y	0.91	1.09	1.91
6Y	0.48	0.61	1.41
7Y	0.54	0.63	1.33
8Y	0.60	0.66	1.31
9Y	0.69	0.64	1.25
10Y	0.80	0.64	1.22

Sources: Bloomberg, NORD/LB Macro Research

#### Expected total returns



Sources: Bloomberg, NORD/LB Macro Research

A total return is the absolute profit from an investment in the time period under consideration, with account being taken of the pro-rata yields plus the price gains or losses to be anticipated on the basis of the forecast yield curve change.

# Portfolio strategies International yield curve: 3-month & 12-month horizons

#### 3-month horizon

	Expected total i	returns (as	percentage	e) in euro		Expecte	ed total returns (as	percentage) in	national curre	ncies
	EUR	USD	GBP	JPY	CHF		USD	GBP	JPY	CHF
1Y	0.6	1.0	0.7	-0.7	0.6	_1Y	1.1	1.3	0.1	0.0
2Y	0.7	1.0	0.7	-0.6	0.7	2Y	1.0	1.3	0.0	0.3
3Y	0.8	1.0	0.2	-0.8	0.9	3Y	1.0	0.8	0.0	0.3
4Y	0.9	1.0	0.2	-0.6	1.1	4Y	1.1	0.8	0.2	0.5
5Y	0.9	1.1	0.8	-0.5	1.2	5Y	1.1	1.4	0.3	0.6
6Y	0.5	1.0	0.6	-0.3	1.4	6Y	1.1	1.2	0.5	0.8
7Y	0.5	1.0	1.1	0.0	1.8	7Y	1.1	1.7	0.7	1.2
8Y	0.6	0.9	1.4	0.0	1.7	8Y	0.9	2.0	0.8	1.1
9Y	0.7	0.8	1.5	-0.1	2.3	9Y	0.8	2.1	0.7	1.7
10Y	0.8	0.6	1.4	-0.5	2.3	10Y	0.6	2.0	0.3	1.7

Sources: Bloomberg, NORD/LB Macro Research

Sources: Bloomberg, NORD/LB Macro Research

#### 12-month horizon

	Expected total r	eturns (as	percentage	e) in euro		Expecte	d total returns (as	percentage) in	national curre	ncies
	EUR	USD	GBP	JPY	CHF		USD	GBP	JPY	CHF
1Y	2.0	1.2	3.8	5.2	1.8	1Y	4.1	4.4	0.6	0.1
2Y	2.1	1.8	4.1	5.2	1.9	2Y	4.7	4.7	0.7	0.2
3Y	1.9	2.4	4.2	5.1	2.1	3Y	5.4	4.8	0.5	0.4
4Y	1.9	3.1	4.9	5.2	2.2	4Y	6.1	5.5	0.6	0.5
5Y	1.9	3.7	5.9	5.1	2.5	5Y	6.7	6.5	0.5	0.8
6Y	1.4	4.2	6.2	4.9	2.4	6Y	7.3	6.9	0.3	0.7
7Y	1.3	4.7	7.3	4.7	2.8	7Y	7.8	8.0	0.2	1.0
8Y	1.3	5.2	7.9	4.6	2.9	8Y	8.2	8.6	0.1	1.2
9Y	1.3	5.4	7.8	4.7	3.2	9Y	8.4	8.4	0.1	1.4
10Y	1.2	5.6	7.9	4.6	2.6	10Y	8.6	8.6	0.0	0.9

Sources: Bloomberg, NORD/LB Macro Research

Sources: Bloomberg, NORD/LB Macro Research

A total return is the absolute profit from an investment in the time period under consideration, with account being taken of the pro-rata yields plus the price gains or losses to be anticipated on the basis of the forecast yield curve and exchange rate change.

## Portfolio strategies Stock market strategy; 3-month, 6-month & 12-month horizons

#### Levels and performance

In deep	Level as at	Statu	s	Performanc	Performance since		
Index	27.02.2025	Prev. month	Start of year	Prev. month	Start of year		
DAX	22,550.89	21,732.05	19,909.14	3.77%	13.27%		
MDAX	28,558.19	26,730.94	25,589.06	6.84%	11.60%		
EuroSTOXX50	5,472.56	5,286.87	4,895.98	3.51%	11.78%		
STOXX50	4,761.84	4,607.74	4,308.63	3.34%	10.52%		
STOXX600	557.11	539.53	507.62	3.26%	9.75%		
Dow Jones	43,239.50	44,544.66	42,544.22	-2.50%	2.09%		
S&P 500	5,861.57	6,040.53	5,881.63	-1.40%	1.27%		
Nikkei	38,256.17	39,572.49	39,894.54	-3.33%	-4.11%		

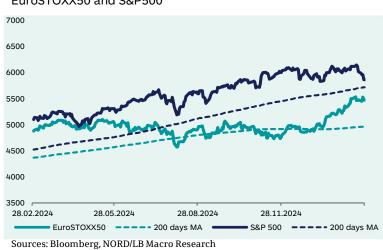
Sources: Bloomberg, NORD/LB Macro Research

#### Index forecasts

Index	NORD/LB forecast						
index	for t	he horizons					
	3M	6M	12M				
DAX	20,500	21,000	22,000				
MDAX	25,000	25,500	28,000				
EuroSTOXX50	5,000	5,050	5,300				
STOXX50	4,450	4,550	4,750				
STOXX600	510	520	550				
Dow Jones	43,000	44,500	45,500				
S&P 500	5,850	5,950	6,400				
Nikkei	37,500	39,000	40,000				

Sources: Bloomberg, NORD/LB Macro Research

#### EuroSTOXX50 and S&P500



Date of going to press for data, forecasts and texts was Friday, 28 February 2025.

The next English issue of Economic Adviser will be appearing on 31 March 2025.

### Overview of forecasts

#### Fundamental forecasts

in %	GI	DP growth		Rate	e of inflatio	n	Unem	ployment r	ate¹	Budge	etary balar	ice²
	2024	2025	2026	2024	2025	2026	2024	2025	2026	2024	2025	2026
USA	2.8	2.0	1.7	3.0	2.6	2.4	4.0	4.5	4.4	-6.9	-6.1	-5.9
Euroland	0.7	1.0	1.3	2.4	2.3	1.9	6.4	6.4	6.3	-2.9	-3.0	-2.8
Germany	-0.2	0.2	1.1	2.5	2.3	2.0	6.0	6.3	6.1	-2.8	-2.6	-2.2
Japan	0.1	1.2	1.0	2.7	2.8	2.1	2.5	2.4	2.3	-2.4	-3.6	-3.0
Britain	0.9	1.1	1.4	2.5	2.7	2.3	4.3	4.5	4.6	-4.5	-3.8	-3.4
Switzerland	1.2	1.5	1.6	2.1	0.2	0.4	2.0	2.7	2.8	0.2	0.4	0.3
China	5.0	4.5	4.3	0.2	0.8	1.3	5.2	5.1	5.1	-7.4	-5.5	-5.7

Change vs previous year as percentage; <sup>1</sup> as percentage of the labour force (Germany: as per Federal Employment Office definition); <sup>2</sup> as percentage of GDP Sources: Macrobond, NORD/LB Macro Research

#### Key interest rates

#### 27.02.25 ЗМ In % 6M 12M USD 4.50 4.50 4.25 3.75 **EUR** 2.75 2.25 2.00 2.00 JPY 0.50 0.50 0.75 1.00 GBP 4.25 4.00 4.50 3.75 CHF 0.50 0.25 0.00 0.00 1.50 CNY 1.50 1.50 1.50

#### Exchange rates

EUR in	27.02.25	3M	6M	12M
USD	1.04	1.04	1.05	1.07
JPY	156	156	152	149
GBP	0.83	0.83	0.83	0.83
CHF	0.94	0.93	0.93	0.93
CNY	7.59	7.64	7.77	7.92

Sources: Bloomberg, NORD/LB Macro Research

### Interest rates (government bonds)

	3M rates	i	Yields 2Y					Yields 5Y				Yields 10Y					
	27.02.	3M	6M	12M	27.02.	3M	6M	12M	27.02.	3M	6M	12M	27.02.	3M	6M	12M	
USD	4.32	4.10	3.85	3.40	4.05	4.05	3.65	3.30	4.07	4.05	3.85	3.40	4.26	4.35	4.15	3.70	
EUR	2.49	2.10	2.00	2.00	2.04	1.90	2.00	2.10	2.17	2.10	2.20	2.30	2.41	2.40	2.50	2.60	
JPY	0.79	0.80	0.90	1.10	0.06	0.85	0.95	1.00	0.26	1.00	1.05	1.20	0.66	1.40	1.50	1.60	
GBP	4.42	4.10	3.95	3.65	4.18	4.04	3.84	3.53	4.19	4.10	3.95	3.55	4.51	4.40	4.25	4.10	
CHF	0.24	0.00	0.00	0.10	0.15	0.10	0.10	0.10	0.26	0.20	0.15	0.20	0.43	0.40	0.35	0.45	

Sources: Bloomberg, NORD/LB Macro Research

#### Spreads (bp)

	3M EURIBOR				2Y Bund			5Y Bund					10Y Bund			
	27.02.	ЗМ	6M	12M	27.02.	3M	6M	12M	27.02.	3M	6M	12M	27.02.	ЗМ	6M	12M
USD	183	200	185	140	202	215	165	120	191	195	165	110	185	195	165	110
JPY	-169	-130	-110	-90	-198	-105	-105	-110	-191	-110	-115	-110	-175	-100	-100	-100
GBP	194	200	195	165	214	214	184	143	202	200	175	125	210	200	175	150
CHF	-225	-210	-200	-190	-189	-180	-190	-200	-191	-190	-205	-210	-198	-200	-215	-215

Sources: Bloomberg, NORD/LB Macro Research

### Annex



Contacts at NORD/LB
Dr. Martina Noss
Head of Research
+49 172 512 2742
martina.noss@nordlb.de



Christian Lips
Chief Economist
Head of Macro Research
+49 172 735 1531
christian.lips@nordlb.de



Tobias Basse Macro Research +49 511 361-2722 tobias.basse@nordlb.de



Christian Reuter Macro Research +49 152 0412 9316 christian.reuter@nordlb.de



Valentin Jansen Macro Research +49 157 8516 7232 valentin.jansen@nordlb.de



Constantin Lüer Macro Research +49 157 8516 4838 constantin.lueer@nordlb.de

#### Other contacts

Sales	Trading
	C 1./CCA
Institutional Sales	Covereds/SSA
+49 511 9818-9440	+49 511 9818-8040
Sales Sparkassen &	Financials
Regional Banks	+49 511 9818-9490
· ·	149 J11 9010-9490
+49 511 9818-9400	Governments
Calas MM/FV	+49 511 9818-9660
Sales MM/FX	±49 311 9616-9000
+49 511 9818-9460	
	Federal States/Regions
Sales Europe	+49 511 9818-9550
+352 452211-515	
	Frequent Issuers
Sales Asia	+49 511 9818-9640
+65 64 203136	
	Corporate Sales
Origination & Syndicate	
	Corporate Customers
Origination FI	+49 511 361-4003
+49 511 9818-6600	
	Asset Finance
Origination Corporates	+49 511 361-8150
+49 511 361-2911	
Treasury	
Liquidity Management	
+49 511 9818-9620	
+49 511 9818-9650	
179 311 3010-3030	

### Important legal framework conditions

This Information report (hereinafter referred to as "Material") was drawn up by NORDDEUTSCHE LANDESBANK GIROZEN-TRALE ("NORD/LB"). The supervisory authorities in charge of NORD/LB are the European Central Bank ("ECB"), Sonne mannstraße 20. D-60314 Frankfurt am Main, and the Federal Financial Supervisory Authority (Bundesanstalt für Finanzdienstleitungsaufsicht - "BaFin"), Graurheindorfer Str. 108, D-53117 Bonn, and Marie-Curie-Str. 24-28, D-60439 Frankfurt am Main. If this Material has been provided to you by your Sparkasse, this Sparkasse is also subject to supervision by BaFin and, if applicable, also by the ECB. Generally, this Material or the products or services described therein have not been reviewed or approved by the competent supervisory authority.

This Material is addressed exclusively to recipients in Australia, Austria, Belgium, Canada, Cyprus, the Czech Republic, Denmark, Estonia, Finland, France, Germany, Greece, Indonesia, Ireland, Italy, Korea, Luxembourg, the Netherlands, New Zealand, Poland, Portugal, Singapore, Spain, Sweden, Switzerland, the Republic of China (Taiwan), Thailand, the United Kingdom and Vietnam (hereinafter the "Relevant Persons" or "Recipients"). The contents of this Material are disclosed to the Recipients on a strictly confidential basis and, by accept ing this Material, the Recipients agree that they will not forward to third parties, copy in whole or in part or translate into other languages, and/or reproduce this Material without NORD/LB's prior writ-ten consent. This Material is only addressed to the Relevant Persons and any persons other than the Relevant Persons must not rely on the information in this Material. In particular, neither this Material nor any copy thereof must be forwarded or transmitted to Japan or the United States of America or its territories or possessions or distrib-uted to any employees or affiliates of Recipients resident in these ju-

This Material is not an investment recommendation/investment strategy recommendation, but customer information solely intended for general information purposes. For this reason, this Material has not been drawn up in consideration of all statutory requirements with regard to the impartiality of investment recommendations/investment strategy recommendations. Furthermore, this Material is not subject to the prohibition of trading before the publication of investment recommendations/investment strategy recommendations.

This Material have been compiled and are provided exclusively for information purposes. This Material is not intended as an investment incentive. It is provided for the Recipient's personal information, subject to the express understanding, which is acknowledged by the Recipient, that it does not constitute any direct or indirect offer, recommendation, solicitation to purchase, hold or sell or to subscribe for or acquire any securities or other financial instruments nor any measure by which financial instruments might be offered or sold.

All actual details, information and statements contained herein were derived from sources considered reliable by NORD/LB. For the preparation of this Material NORD/LB uses issuer-specific financial data providers, own estimates, company information and public media. However, since these sources are not verified independently, NORD/LB cannot give any assurance as to or assume responsibility for the accuracy and completeness of the information contained herein. The opinions and prognoses given herein on the basis of these sources constitute a non-binding evaluation of NORD/LB. Any changes in the underlying premises may have a material impact on that ges in the underlying prefines a high layer a material impact on the developments described herein. Neither NORD/LB nor its governing bodies or employees can give any assurance as to or assume any responsibility or liability for the accuracy, adequacy and completeness of this Material or any loss of return, any indirect, consequential or other damage which may be suffered by persons relying on the Material or any statements or opinions set forth in this Material (irrespective of whether such losses are incurred due to any negligence.) spective of whether such losses are incurred due to any negligence on the part of these persons or otherwise).

Past performances are not a reliable indicator of future performances. Exchange rates, price fluctuations of the financial instruments and similar factors may have a negative impact on the value and price of and return on the financial instruments referred to herein or any instruments linked thereto. In connection with securities (purchase, sell, custody) fees and commissions apply, which reduce the return on investment. An evaluation made on the basis of the historical performance of any security does not necessarily give an indication of its future performance.

Also this Material as a whole or any part thereof is not a sales or other prospectus. Correspondingly, the information contained herein merely constitutes an overview and does not form the basis for an investor's potential decision to buy or sell. A full description of the details relating to the financial instruments or transactions, which may relate to the subject matter of this Material is set forth in the relevant (financing) documentation. To the extent that the fi-nancial instruments described herein are NORD/LB's own issues and subject to the requirement to publish a prospectus, the conditions of issue applicable to any individual financial instrument and the relevant prospectus published with respect thereto as well NORD/LB's relevant registration form, all of which are available for downloading at www.nordlb.de and may be obtained, free of charge, from NORD/LB, Friedrichswall 10, 30159 Hanover, shall be solely binding. Any potential investment decision should at any rate be made exclusively on the basis of such (financing) documentation. This Material cannot replace personal advice. Before making an investment decision, each Recipient should consult an independent investment adviser for individual investment advice with respect to the appropriateness of an investment in financial instru-ments or investment strategies as contemplated herein as well as for other and more recent information on certain investment op-

Each of the financial instruments referred to herein may involve substantial risks, including capital, interest, index, currency and credit risks, political, fair value, commodity and market risks. The financial instruments could experience a sudden substantial deterioration in value, including a total loss of the capital invested. Each transaction should only be entered into on the basis of the relevant investor's assessment of its individual financial situation as well as of the suitability and risks of the investment.

The information set forth in this Material shall supersede all previous versions of any relevant information and refer exclusively to the date as of which this Material has been drawn up. Any future versions of this Material shall supersede this present version. NORD/LB shall not be under any obligation to update and/or review this Material at regular intervals. Therefore, no assurance can be given as to its currentness and continued accuracy.

By making use of this Material, the Recipient shall accept the fore-

NORD/LB is a member of the protection scheme of Deutsche Spar-kassen-Finanzgruppe. Further information for the Recipient is set forth in clause 28 of the General Terms and Conditions of NORD/LB or at www.dsgv.de/sicherungssystem.

#### Additional information for recipients in Australia

NORD/LB IS NOT A BANK OR AN AUTHORISED DEPOSIT TAKING INSTITUTION AUTHORISED UNDER THE BANKING ACT 1959 OF AUSTRALIA. IT IS NOT REGULATED BY THE AUSTRALIAN PRU-DENTIAL REGULATION AUTHORITY

NORD/LB is not providing personal advice with this Material, and has not considered one or more of the recipient's objectives, financial situation and need (other than for anti-money laundering pur-

#### Additional information for recipients in Austria

None of the information contained in this Material constitutes a solicitation or offer by NORD/LB or its affiliates to buy or sell any securities, futures, options or other financial instruments or to par-ticipate in any other strategy. Only the published prospectus pur-suant to the Austrian Capital Market Act should be the basis for any investment decision of the Recipient.

For regulatory reasons, products mentioned in this Material may not being offered into Austria and are not available to investors in Austria. Therefore, NORD/LB might not be able to sell or issue these products, nor shall it accept any request to sell or issues these prodicts, to investors located in Austria or to intermediaries acting on behalf of any such investors.

#### Additional information for recipients in Belgium

Evaluations of individual financial instruments on the basis of past performance are not necessarily indicative of future results. It should be noted that the reported figures relate to past years.

#### Additional information for recipients in Canada

This Material has been prepared solely for information purposes in connection with the products it describes and should not, under any circumstances, be construed as a public offer or any other offer (direct or indirect) to buy or sell securities in any province or territory of Canada. No financial market authority or similar regulatory body in Canada has made any assessment of these securities or reviewed this Material and any statement to the contrary constitutes an offence. Potential selling restrictions may be included in the prospectus or other documentation relating to the relevant product.

Additional information for recipients in Cyprus
This Material constitutes an analysis within the meaning of the definition section of the Cyprus Directive D1444-2007-01(No 426/07), Furthermore, this Material is provided for informational and advertising purposes only and does not constitute an invitation or offer to sell or buy or subscribe any investment product.

### Additional information for recipients in Czech Republic There is no guarantee to get back the invested amount. Past performance to get back the invested amount.

mance is no guarantee of future results. The value of investments could go up and down.

The information contained in this Material is provided on a non-reliance basis and its author does not accept any responsibility for its content in terms of correctness, accuracy or otherwise.

#### Additional information for recipients in Denmark

This Material does not constitute a prospectus under Danish securities law and consequently is not required to be nor has been filed with or approved by the Danish Financial Supervisory Authority as this Material either (i) has not been prepared in the context of a public of-fering of securities in Denmark or the admission of securities to trading on a regulated market within the meaning of the Danish Securities Trading Act or any executive orders issued pursuant thereto, or (ii) has been prepared in the context of a public offering of securities in Denmark or the admission of securities to trading on a regulated market in reliance on one or more of the exemptions from the requirement to prepare and publish a prospectus in the Danish Securities Trading Act or any executive orders issued pursuant thereto.

#### Additional information for recipients in Estonia

It is advisable to examine all the terms and conditions of the services provided by NORD/LB. If necessary, Recipient of this Material should consult with an expert.

#### Additional information for recipients in Finland

The financial products described in this Material may not be offered or sold, directly or indirectly, to any resident of the Republic of Finland or in the Republic of Finland, except pursuant to applicable Finnish laws and regulations. Specifically, in the case of shares, those shares may not be offered or sold, directly or indirectly, to the public in the Republic of Finland as defined in the Finnish Securities Market Act (746/2012, as amended). The value of investments may go up or down. There is no guarantee to get back the invested amount. Past performance is no guarantee of future results.

#### Additional information for recipients in France

NORD/LB is partially regulated by the Autorité des Marchés Financiers for the conduct of French business. Details about the extent of our regulation by the respective authorities are available from us on re-

This Material constitutes an analysis within the meaning of Article 24(1) Directive 2006/73/EC, Article L.544-1 and R.621-30-1 of the French Monetary and Financial Code and does qualify as recommendation under Directive 2003/6/EC and Directive 2003/125/EC.

#### Additional information for recipients in Greece

The information herein contained describes the view of the author at the time of its publication and it must not be used by its Recipient unless having first confirmed that it remains accurate and up to date at the time of its use.

Past performance, simulations or forecasts are therefore not a reliable indicator of future results. Mutual funds have no guaranteed performance and past returns do not guarantee future performance

Additional information for recipients in Indonesia
This Material contains generic information and has not been tailored to certain Recipient's specific circumstances. This Material is part of NORD/LB's marketing materials.

#### Additional information for recipients in Ireland

This Material has not been prepared in accordance with Directive 2003/71/EC, as amended, on prospectuses (the "Prospectus Directive") or any measures made under the Prospectus Directive or the laws of any Member State or EEA treaty adherent state that implement the Prospectus Directive or those measures and therefore may not contain all the information required where a document is prepared pursuant to the Prospectus Directive or

#### Additional information for recipients in Korea

This Material has been provided to you without charge for your convenience only. All information contained in this Material is factual information and does not reflect any opinion or judge ment of NORD/LB. The Material contained in this Material should not be construed as an offer, marketing, solicitation or invest ment advice with respect to financial investment products in this Material

#### Additional information for recipients in Luxembourg

Under no circumstances shall this Material constitute an offer to sell, or issue or the solicitation of an offer to buy or subscribe for Products or Services in Luxembourg.

#### Additional information for recipients in New Zealand

NORD/LB is not a registered Bank in New Zealand. This Material is general information only. It does not take into account your financial situation or goals and is not a personalized financial adviser service under the Financial Advisers Act 2008

#### Additional information for recipients in Netherlands

The value of your investments may fluctuate. Results achieved in the past do not offer any guarantee for the future (De waarde van uw belegging kan fluctueren. In het verleden behaalde resultaten bieden geen garantie voor de toekomst).

#### Additional information for recipients in Poland

This Material does not constitute a recommendation within the meaning of the Regulation of the Polish Minister of Finance Regarding Information Constituting Recommendations Concerning Financial Instruments or Issuers thereof dated 19 October 2005.

Additional information for recipients in Portugal
This Material is intended only for institutional clients and may not be (i) used by, (ii) copied by any means or (iii) distributed to any other kind of investor, in particular not to retail clients. This Mate rial does not constitute or form part of an offer to buy or sell any of the securities covered by the report nor can be understood as a request to buy or sell securities where that practice may be deemed unlawful. This Material is based on information obtained from sources which we believe to be reliable, but is not guaranteed as to accuracy or completeness. Unless otherwise stated, all views herein contained are solely expression of our research and analysis and subject to change without notice.

#### Additional information for recipients in Singapore

This Material is intended only for Accredited Investors or Institu-tional Investors as defined under the Securities and Futures Act in Singapore. If you have any queries, please contact your respective financial adviser in Singapore.

This Material is intended for general circulation only. It does not constitute investment recommendation and does not take into account the specific investment objectives, financial situation or particular needs of the Recipient. Advice should be sought from a financial adviser regarding the suitability of the investment product, taking into account the specific investment objectives, financial situation or particular needs of the Recipient, before the Re cipient makes a commitment to purchase the investment product.

#### Additional information for recipients in Sweden

This Material does not constitute or form part of, and should not be construed as a prospectus or offering memorandum or an offer or invitation to acquire, sell, subscribe for or otherwise trade in shares, subscription rights or other securities nor shall it or any part of it form the basis of or be relied on in connection with any contract or commitment whatsoever. This Material has not been approved by any regulatory authority. Any offer of securities will only be made pursuant to an applicable prospectus exemption under EC Prospectus Directive, and no offer of securities is being directed to any person or investor in any jurisdiction where such action is wholly or partially subject to legal restrictions or where such action would require additional prospectuses, other offer documentation, registrations or other actions.

#### Additional information for recipients in Switzerland

This Material has not been approved by the Federal Banking Commission (merged into the Swiss Financial Market Supervisory Authority "FINMA" on 1 January 2009).

NORD/LB will comply with the Directives of the Swiss Bankers As sociation on the Independence of Financial Research, as amended.

This Material does not constitute an issuing prospectus pursuant to article 652a or article 1156 of the Swiss Code of Obligations. This Material is published solely for the purpose of information on the products mentioned in this Material. The products do not qualify as units of a collective investment scheme pursuant to the Federal Act on Collective Investment Schemes (CISA) and are therefore not subject to the supervision by the Swiss Financial Market Supervisory Authority (FINMA).

### Additional information for recipients in the Republic of China

This Material is provided for general information only and does not take into account any investor's particular needs, financial status, or investment objectives. Nothing in this Material should be construed as a recommendation or advice for you to subscribe to a particular investment product. You should not rely solely on the Material provided when making your investment decisions. When considering any investment, you should endeavour to make your own independent assessment and determination on whether the investment is suitable for your needs and seek your own professional financial and legal advice.

NORD/LB has taken all reasonable care in producing this Material and trusts that the information is reliable and suitable for your situation at the date of publication or delivery, but no representation or warranty of accuracy or completeness is given. To the extent that NORD/LB has exercised the due care of a good administrator, we accept no responsibility for any errors, omissions, or misstatements in this Material. NORD/LB does not guarantee any investment results and does not guarantee that the strategies employed will improve investment performance or achieve your investment

#### Additional information for recipients in the UK

NORD/LB is subject to limited regulation by the Financial Conduct Authority ("FCA") and the Prudential Regulation Authority ("PRA"). Details about the extent of our regulation by the FCA and PRA are available from NORD/LB on request.

This Material is a financial promotion. Relevant Persons in the UK should contact NORD/LB's London Branch, Investment Banking Department, Telephone: 0044 / 2079725400 with any queries.

Investing in financial instruments referred to in this Material may expose an investor to a significant risk of losing all of the amount

Editorial deadline: Montag, 03 März 2025, 4:44.

Distribution: 03.03.2025 17:39:29