



Economic Adviser Macro Research

March 2024 ♦ Date of issue: 26 February 2024

Contents

Special: Global supply chains under constant stress	3
Houthi attacks on merchant shipping pose threat to global supply chains	3
Merchant shipping is the aorta of world trade	3
USA: The FOMC will be looking to bide a bit more time	6
US economic data surprise again and again	
Sentiment in the real estate industry appears to be improving	
The FOMC will be looking to bide more time	
Euroland: Stagnation into the summer	8
No trend reversal in the short term – things are better in the South	8
Bottom reached – expectations signal an end to stagnation	8
Inflation on the right track – ECB with an eye on wage developments	g
Weak economy clears the way for interest rate cuts	
Germany: Disinflation amid a weak economy	10
An ever-longer list of stress factors forces GDP into negative territory	10
Inflation down in January as expected – disinflation trend appears to be consistent	10
ifo Business Climate Index: Better – but not good!	11
Switzerland: SNB with more leeway – for interest rate cuts	12
Industry with ongoing difficulties, services take it easier	12
The year starts with inflation falling well below the SNB's target level of 2.0 percent	12
Japan: Unexpectedly weak GDP figures	13
Unexpectedly weak GDP figures	13
Caution the order of the day – better safe than sorry!	13
Yen not helped by current developments	13
China: Beijing contending with weak momentum	14
Industry sentiment with initial signs of stabilization	14
Downtrend in the stock markets halted for now – brief respite or onset of stabilization?	14
Renminbi ought to benefit from Beijing's interventions and rate cuts in the USA	14
Britain: Of recession and movement in the MPC	15
Gradually emerging leeway for the easing cycle	15
UK in a technical recession	
Purchasing managers in disagreement about the future	15

Portfolio strategies	16
Yield curve, Euroland	16
Portfolio strategies	17
International yield curve: 3-month & 12-month horizons	17
Portfolio strategies	18
Stock market strategy; 3-month, 6-month & 12-month horizons	18
Overview of forecasts	19

Special: Global supply chains under constant stress

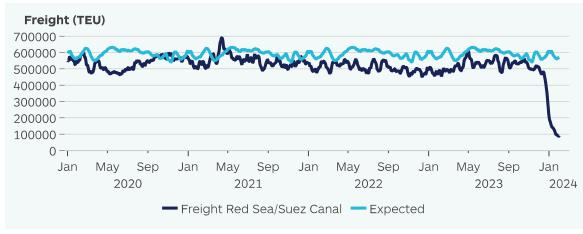
Analysts: Constantin Lüer // Valentin Jansen

Houthi attacks on merchant shipping pose threat to global supply chains

The smouldering conflict hotspot in the Red Sea, marked by the numerous attacks by the Yemeni Houthi militia on merchant shipping in the Bab el-Mandeb Strait, has been subjecting global supply chains to a renewed stress test for weeks now. The militia is acting in solidarity with the terrorist organization Hamas, directing its attacks off the Yemeni coast at freighters initially suspected of having ties with Israel. However, because of the US-led military operation "Prosperity Guardian" – which serves to protect the freighters and strait and which has already launched counter-attacks together with coalition partners on the rebels – vessels with connections to the USA and the United Kingdom are also being targetedly attacked. More than 20 countries are involved in this coalition, including several European countries, such as Great Britain, Norway and the Netherlands. Singapore, Australia and Canada also number among the countries lending their support to the military operation. The EU recently launched its own complementary operation under the name "Aspides". Germany has already sent a frigate to the Red Sea, where it will wait outside the conflict zone until the German Bundestag has passed a resolution authorizing its deployment.

A Houthi spokesman said in mid-January that the militia intended to continue the actions in the southern Red Sea and the Gulf of Aden for as long as Israel continues to pursue its military interests in the Gaza Strip. Mainly merchant ships have suffered damage so far, as a result of which international shipping companies are increasingly seeing themselves forced to reroute their freighters. Indeed, the crew of a British freighter ("Rubymar") was recently forced to abandon ship due to concerns of sinking after being heavily damaged by attacks. In the meantime, these concerns have become reality.

Massive collapse in Red Sea goods traffic



Sources: IfW Kiel, NORD/LB Research

Merchant shipping is the aorta of world trade

Maritime goods transport is considered the backbone of international trade, as more than 80 percent of global freight traffic takes place by sea. One of the most important shipping routes for world trade runs along the Yemeni coast, via which freighters reach the Mediterranean from the Indian Ocean via the Suez Canal in Egypt. About 15 percent of world trade or approximately one third of global container traffic is handled via the Suez Canal. It forms the shortest sea connection between Europe and Asia. For merchant shipping, the next best alternative route involves skirting the Cape of Good Hope, which takes up to 20 days longer and is thus far more costly. Along with rising ship operating expenses, elevated insurance premiums, for example, are also a contributing factor to the increased freight rates.

The goods traffic in the Red Sea and the Suez Canal has collapsed massively since the beginning of the year, and is currently showing hardly any signs of recovery despite the US-led Prosperity Guardian military operation.

Furthermore, prospects for de-escalation or indeed a ceasefire in the Gaza war don't appear to be in sight at the moment, meaning the Houthi militia will likely maintain their current stance and activities. The tense situation on the most direct sea connection between Europe and Asia once again illustrates the vulnerability of world trade to geopolitical tensions. In blocking the Suez Canal completely and for "just" six days, the container ship "Ever Given" demonstrated as far back as 2021 the extent to which a total disruption of crucial trade passages can impact trade and logistics worldwide. At times, around 400 ships were waiting in queue, and estimates put the economic damage at up to EUR 10 billion per week or up to 0.4 percentage points of world trade growth in 2021 as a whole.

List of current obstacles to maritime trade routes is getting longer

At the present time, there are three key trade routes on the list of disrupted maritime traffic nodes. In addition to access to the Suez Canal, trade routes in the Black Sea are also affected as a result of Russia's ongoing war of aggression against Ukraine. These serve as crucial transport routes for energy carriers such as crude oil and gas, but also for grain from the surrounding region on its way into the global trade arena. The situation in terms of the navigability of key waterways is also worsening due to extreme climatic conditions. For example, the water level in the Panama Canal is at its lowest in decades due to a period of severe drought. Almost six percent of world trade or around 14,000 ship transits per year are handled there. Indeed, the Panama Canal handles around 40 percent of all U.S. container traffic. Due to the low water levels, successive transit restrictions on the number and size of vessels have been extended, which local authorities say could last through to 2025.

Impact on global consumer price development has been relatively limited so far

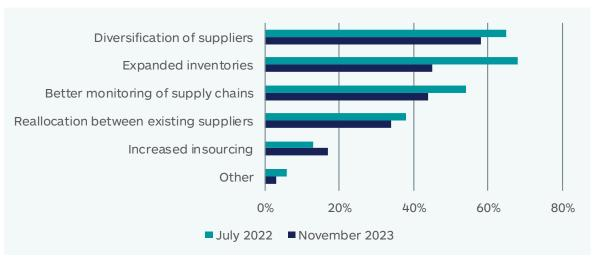
These and other experiences in the recent past have already led to companies making their supply chains less susceptible to disruptions. It appears as though changes have been made to former just-intime supply chains and a hardier buffer has been incorporated into the planning in order to avoid being caught off guard by so-called black swan events. Going hand in hand with this is the trend back to increased inventory levels in order to enable continued production in the event of sourcing problems. Moreover, surveys among purchasing managers have not revealed any widespread extension of delivery times.

Overall, the impact on global consumer price developments appears to be remaining within reasonable bounds for the time being. The spot prices for container freight have risen markedly, but are still well short of the highs seen, for example, during the COVID pandemic. Moreover, freight capacities are usually booked via longer-term contracts, which ought for the time being to serve as a buffer for the container freight transport costs. Compared to the end prices charged to consumers, the transport costs for goods are relatively low. All the same, it would be premature to give an all-clear as there are potential risks of inflation impacting the global consumer price trajectory. While the longer sea routes alone may not make for major inflationary effects in the short term, the underlying crises could still lead to significant upward movement in prices. After all, the impacts of the heated conflicts ultimately extend to key fossil fuel-producing countries. Should these conflicts continue to expand or even involve other countries, global oil and gas prices could drive up consumer price inflation significantly and lastingly jeopardize the further disinflation process.

Supply chain restructuring in German industry ongoing in full swing

German companies, too, learned valuable lessons in respect of their supply chains from the massive supply chain stress brought on by the COVID crisis and the Russian war of aggression against Ukraine, and they are already reaping the benefits of this in the current situation. The most recently published ifo Institute survey results show that three quarters of the surveyed German companies – in total, more than 4,000 businesses from the production, wholesale and retail sectors – have strengthened the resilience of their supply chains in 2023. 58 percent of them put high priority on expanding their supplier base, and every third company plans to continue doing this within a year as well 45 percent have intentions to expand their inventories, also influenced by their experiences with bottlenecks not so long ago during the COVID pandemic. Compared to the survey results in July 2022, these figures indicate a decrease in the proportion of companies that have increased their inventories, but this is attributable to adaptation measures already taken at an early stage. Study co-author Andreas Baur draws the following overall conclusion: "Despite the significant decline in supply chain disruptions and material bottlenecks last year, the supply chain restructuring in German industry is still in full swing." While most of the recent supply shortages have eased, the ongoing attacks by the Houthi militia show that the tense situation in global supply chains is by no means defused. The list of current stressors for world trade is unlikely to get any shorter in the near term – and a close eye therefore needs to be kept on the upside risks that have not yet been eliminated.

ifo survey results: Measures to minimize supply chain disruptions



Sources: ifo Institute, NORD/LB Research

USA: The FOMC will be looking to bide a bit more time

Analysts: Tobias Basse // Constantin Lüer

US economic data surprise again and again

The latest data on the US economy are again and again a source of surprise for interested observers. Indeed, the reports are proving to be a veritable mixed bag; along with a lot of amazingly positive news there have also been some downside surprises as well of late. A good example of pleasing news undoubtedly lies in the truly impressive preliminary figures on employment growth in the non-farming sectors, with an additional 353,000 jobs created. Although there may still be downward revisions to this indicator, those adjustments will probably not change the basic picture. The US labour market appears to be booming right now. On the other hand, the recently reported figures on the trend in retail sales have clearly surprised on the downside. The expected rebound effect was much stronger than originally expected, though accounting for just one single data point so far. Based on a positive employment situation, the economy of the United States is currently tending towards an almost remarkable degree of strength. This can be expected to gradually change, however. Indeed, clouds are now clearly starting to appear on the economic horizon in the USA! A close eye needs to be kept on this development.

Chart: Interest rates in the USA



Sources: Macrobond, NORD/LB Macro Research

Sentiment in the real estate industry appears to be improving

While the mood in the US real estate sector appears to be slowly improving, the assessment of the economic environment remains characterized by a great deal of caution. The NAHB Housing Market Index, for example, rose to 48 points in February, meaning that this important sentiment indicator naturally remains below the "magical" mark of 50 points. Consequently, there is no indication of any major recovery either in February as month under review. The demand situation in particular is still a clear problem – the "Prospective Buyers Traffic" component still stands at a very weak level of 33 points! However, many companies active in the construction industry now appear to be hoping that falling mortgage rates in the future will help in this regard. All eyes in the sector are thus on US monetary policy.

The FOMC will be looking to bide more time

The latest reported figures on US consumer prices have clearly provided the FOMC with no reason for near-term rate cuts. Given the extremely high degree of uncertainty as to the further economic developments in the USA – both with regard to price data and in respect of the employment situation – the central bankers in Washington are currently more likely to want to pursue a wait-and-see strategy.

There should first be more clarity regarding future macroeconomic trends before the FOMC can consider a key-rate cut, against which background the central bankers in Washington will probably not want to show any signs of hectic actionism. Ultimately, however, 2024 will likely then become a year governed by monetary policy doves in the USA as well! Only major problems at US regional banks might currently be able to trigger a swift reduction of the Fed funds target rate; accordingly, the monetary policymakers in Washington will now need to keep a very close eye on the share prices of the relevant institutions. The international financial markets had in the meantime certainly hoped for more activity from the FOMC. Meanwhile, however, there has been a certain shift in mindset. On the whole, the US currency ought to benefit from a rather hesitant Fed, especially in the second quarter of the year. In this context the FX market must not lose sight of the ECB's monetary policy. Especially in mid-2024, exaggerations do indeed seem possible, which may strengthen the greenback more significantly for a while. In the medium term, however, the mark of USD 1.08 per EUR should eventually come back into the investors' focus.

Fundamental forecasts, USA

	2023	2024	2025
GDP	2.5	1.8	1.9
Private consumption	2.2	1.6	1.5
Govt. consumption	2.8	1.9	1.1
Fixed investment	1.9	1.8	2.6
Exports	2.7	1.6	2.6
Imports	-1.7	1.2	2.2
Inflation	4.1	2.7	2.2
Unemployment rate ¹	3.6	4.2	4.2
Budget balance ²	-6.5	-6.0	-6.1
Current acct. balance ²	-3.1	-3.1	-3.1

 $Change\ vs\ previous\ year\ as\ percentage;\ ^{1}\ as\ percentage\ of\ the\ labour\ force;\ ^{2}\ as\ percentage\ of\ GDP$

Sources: Feri, NORD/LB Macro Research

Quarterly forecasts, USA

	1/23	II/23	III/23	IV/23	1/24
GDP qoq ann.	7.0	4.9	3.3	0.8	0.0
GDP yoy	2.4	2.9	3.1	2.2	1.0
Inflation yoy	4.0	3.5	3.2	0.0	3.0

Change as percentage

Sources: Feri, NORD/LB Macro Research

Interest and exchange rates, USA

	22.02.	3M	6M	12M
Fed funds target rate	5.50	5.50	5.25	5.00
3M rate	5.32	5.20	5.00	4.70
10Y Treasuries	4.32	3.90	3.70	3.50
Spread 10Y Bund	188	170	160	140
EUR in USD	1.08	1.06	1.07	1.08

Sources: Bloomberg, NORD/LB Macro Research

Euroland: Stagnation into the summer

Analysts: Christian Lips, Chief Economist // Christian Reuter

No trend reversal in the short term - things are better in the South

Q4/2023 saw the eurozone economy again unable to break free of stagnation. Preliminary figures indicate that real GDP grew by just 0.1 percent year-on-year in the closing quarter of the year. For the time being, quarterly growth has fluctuated around the 0-percent mark for five quarters, and there is still no sign of any positive momentum. Germany and France continue to slow the eurozone's economic growth, while the economies in the southern member states register a far more positive trend. The latter are not only less affected by the structurally ailing industrial sector but continue to benefit from catch-up effects in tourism. There are initial positive signs to be seen, however. For example the M3 money supply, which is a crucial factor for lending in the real economy, registered – albeit mini – growth of 0.1 percent yoy in December; the ECB's monetary policy tightening had led to a historic record decline of -1.3 percent yoy in August last year.

Sentiment indicators in the eurozone reverted to downward mode in February, however, thus interrupting the mild uptrend seen in November and December. Germany was once again a leading culprit in this context. With 89.8 points in the EU Commission's sentiment indicator, Euroland's biggest economy currently foots the table, so to speak. The economic mood is far better in countries such as Spain and Italy, where the sentiment indicators in each case climbed above their medium-term historical averages. The economic actors in France were likewise more positively minded, albeit at a low level. There was little movement between the individual sectors, however. The mood in industry is making merely slow upward progress, while sentiment in the other sectors (construction, consumers and retail) slipped back slightly again from what were already low levels. It was only in the service sector that some degree of satisfaction was to be seen.

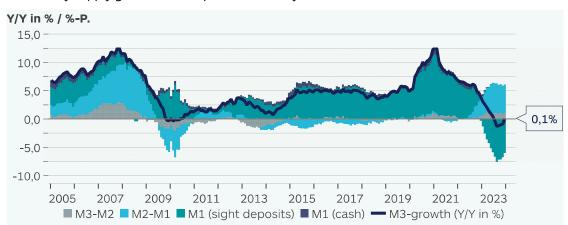


Chart: Money supply growth back in positive territory

Sources: Eurostat, Macrobond, NORD/LB Macro Research

Bottom reached - expectations signal an end to stagnation

There is no pick-up in growth momentum to be expected in the short term, though some leading indicators indicate the possibility of a more dynamic trend developing again in the further course of the year. For example, a larger number of the surveyed purchasing managers switched camps, joining those who see an improvement rather than vice versa – with the upshot that the PMI for the eurozone unexpectedly rose by one point to 48.9 in February. Encouraging in this context is the fact that the index for the services sector climbed back to the 50-point expansion threshold for the first time in seven months.

There was also unexpectedly positive feedback from the purchasing managers in France, both from the service providers and from industry, though all still below the 50-point mark. There was – once again – a surprise on the downside from German's industrial sector, with the Industry PMI nosediving from 45.5 to 42.3 points.

Inflation on the right track - ECB with an eye on wage developments

Inflation in the eurozone remains in downward trend, falling to 2.8 percent yoy in February as measured by the HICP. This was to be expected after the rebound in December caused primarily by administrative effects. The core rate fell too, by 0.1 percentage points to 3.3 percent yoy. The disinflation was again driven by energy prices and base effects. However, prices in services remained sticky at 4.0 percent yoy for three months now. It is not only in the labour-intensive services sector that wage increases have gathered momentum – a trend not likely to please the ECB. Against this background the central bankers recently presented a new set of instruments with which they monitor wage agreements and developments in the euro area. Although the "wage tracker" is still in the trial phase, it is nevertheless clear what the ECB is currently keeping a closer eye on.

Weak economy clears the way for interest rate cuts

In our view, the eurozone economy is developing along weaker lines than reckoned with by the ECB, and inflation is declining somewhat faster than projected. Basically, this clears the way for interest rate cuts, against which background the voices in favour of a downward rate adjustment before the summer are currently getting a bit louder again. In our opinion, however, the central bankers will wait for the next few months to see if the relevant data continue moving in the right direction.

Fundamental forecasts, Euroland

	2023	2024	2025
GDP	0.5	0.5	1.4
Private consumption	0.5	1.3	1.6
Govt. consumption	0.2	0.9	0.7
Fixed investment	0.6	-0.1	2.6
Net exports ¹	0.2	-0.3	-0.1
Inflation	5.4	2.3	2.1
Unemployment rate ²	6.5	6.6	6.6
Budget balance ³	-3.2	-2.8	-2.6
Current account balance ³	1.8	1.8	1.7

Change vs previous year as percentage, ¹ as contribution to GDP growth; ² as percentage of the labour force; ³ as percentage of GDP Sources: Feri, NORD/LB Macro Research

Quarterly forecasts, Euroland

	1/23	II/23	III/23	IV/23	1/24
GDP sa qoq	0.1	-0.1	0.0	0.1	0.2
GDP sa yoy	0.6	0.0	0.1	0.1	0.2
Inflation yoy	6.2	5.0	2.7	2.6	2.4

Change as percentage

Sources: Feri, NORD/LB Macro Research

Interest rates, Euroland

	22.02.	зм	6M	12M
Repo rate ECB	4.50	4.50	4.00	3.25
3M rate	3.95	3.70	3.40	2.50
10Y Bund	2.44	2.20	2.10	2.10

Sources: Bloomberg, NORD/LB Macro Research

Germany: Disinflation amid a weak economy

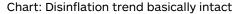
Analysts: Christian Lips, Chief Economist // Valentin Jansen

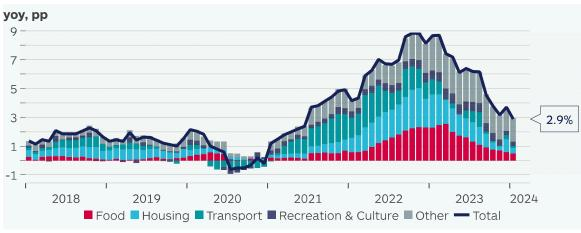
An ever-longer list of stress factors forces GDP into negative territory

The German economy is in danger of sliding into recession after a long phase of stagnation. The closing quarter of 2023 saw real gross domestic product contract by 0.3 percent qoq, with the year-on-year rate standing at -0.2 percent. Weak investment activity in buildings and equipment was the main factor slowing the economy. However, the tightened financing conditions, too, are continuing to dampen investments and thus domestic demand for, among other things, industrial goods and construction services. Moreover, the industrial sector is being hit by persistently weak foreign demand. The already long list of economic and political stress factors (monetary policy, geopolitics, Red Sea, fiscal policy) has been lengthened of late by cold weather, floods, high sickness rates and strikes resulting from difficult wage negotiations. This barrage of bad news has not only dampened the mood in the German economy but also threatens to make for a further setback in terms of GDP in Q1. Positive stimuli are urgently needed, especially considering the restrictive monetary and fiscal policy where there is room for maneuver. The flood of bad news was evidently too much, and the Germany economy perceptibly ran out of steam around the turn of the year. The risk of at least a technical recession in this winter half-year has grown considerably.

Inflation down in January as expected - disinflation trend appears to be consistent

Urgently sought good news continues to emerge on the inflation front, on the other hand. As expected, inflation slowed again in January after the uptick in December resulting from a base effect. The year-on-year rate of the national consumer price index (CPI) fell to 2.9 percent, its lowest level since mid-2021. The January figures appear to confirm that the previous rise in inflation was a temporary phenomenon, but the disinflationary trend remains fundamentally intact. The removal of the price brakes on energy products and the $\rm CO_2$ emission charge increase were significantly overcompensated by the lapse of the base effect, with the annual rate for energy falling from 4.1 to -2.8 percent yoy. A further important factor was the continued slowing of inflation in food prices (down to +3.8 percent yoy) in January. On the other hand, the pressure in the service sector will likely ease significantly more slowly in the coming months, due in part to the ongoingly strong wage growth. Hopes continue to rest on private consumption, which ought to benefit from the rise in real incomes resulting from the downward trend in inflation. That said, the poor economic sentiment prevailing at present is also weighing on consumer confidence, making not for a cancellation but at least for a postponement of the anticipated recovery.





Sources: Destatis, Macrobond, NORD/LB Macro Research

ifo Business Climate Index: Better - but not good!

The ifo Business Climate Index is known to be the most important sentiment indicator for the EU's biggest economy. This time series has risen to a current level of 85.5 points. After the somewhat unexpected decline in January, the expectations component has since advanced to 84.1 points. This subcomponent is thus back at exactly the same level as in December 2023. The ZEW survey's economic expectations component has naturally shown a more dynamic upward movement over the past three months. The current euphoria surrounding the DAX could certainly be playing a role in this context. The German blue-chip stock index had recently quite markedly surpassed the psychologically important mark of 17,000 points. Data from the ifo Institute indicate that the assessment of the current situation remains unchanged from the previous month's – albeit slightly downwardly revised – of 86.9 points. All told, the new data on the trend in the ifo Business Climate Index have at any rate not come as any lasting surprise on the downside for the markets. It goes without saying that interested observers of the German economy have become far less demanding in their expectations in the recent past, but the current news from the EU's biggest economy certainly cannot be described as really positive. According to the ifo Institute, February saw a further deterioration in the mood among companies in the various sectors of the German economy. This would indicate that the survey's respondents literally disregarded the slight recovery tendencies that were to be seen in January. That said, the recent downturn in the corresponding German PMI had already given quite clear indication of such negative news. The Industry PMI for the month under review registered an unexpectedly sharp decline from 45.5 to just 42.3 points, thus ending the upward trend that had been in progress since July 2023. Against this background we can for now expect an acceleration of the downward trend in the manufacturing sector. There has also been a certain deterioration in sentiment in the trade sector of late, so a detailed look at the latest data from the ifo Business Climate Index is rather sobering.

Fundamental forecasts, Germany

	2023	2024	2025	
GDP	-0.3	0.0	1.2	
Private consumption	-0.8	1.3	1.6	
Govt. consumption	-1.9	0.5	1.2	
Fixed investment	-0.3	-0.5	2.7	
Exports	-1.8	0.0	3.6	
Imports	-3.0	1.0	4.8	
Net exports ¹	0.6	-0.4	-0.3	
Inflation ²	6.0	2.4	2.2	
Unemployment rate ³	5.7	5.9	5.7	
Budget balance ⁴	-2.0	-1.7	-1.0	
Current account balance ⁴	6.7	6.7	6.1	

Change vs previous year as percentage, ¹as contribution to GDP growth; ²HICP; ³as percentage of the civil labour force (Federal Employment Office definition); ⁴ as percentage of GDP

Sources: Feri, NORD/LB Macro Research

Quarterly forecasts, Germany

	I/23	II/23	III/23	IV/23	1/24
GDP sa qoq	0.0	0.0	-0.3	-0.2	0.3
GDP nsa yoy	-0.4	-0.7	-0.4	-1.2	0.3
Inflation yoy	6.9	5.7	3.0	2.7	2.4

Change as percentage

Sources: Feri, NORD/LB Macro Research

Switzerland: SNB with more leeway – for interest rate cuts

Analyst: Christian Reuter

Industry with ongoing difficulties, services take it easier

January saw the Swiss economy continue its downward trend. Industrial output contracted by 0.4 percent yoy in the closing quarter of 2023, and the chemical, metal and electrical industries registered particularly marked shrinkage in output. Consumers showed greater reticence in spending again towards year-end, with retail sales down by 0.8 percent yoy in December. Consumer sentiment, too, deteriorated further in January: while having improved since October 2023, the Seco consumer sentiment index nevertheless still stands at a historical low level, now at -41 points.

That said, there are now signs of a bottoming out. The Manufacturing PMI shifted further upwards again, though there was also upward movement in finished products inventories. The repercussions of the Houthi attacks in the Red Sea are making themselves felt; delivery times have increased, though not dramatically. Business continues to run well among the service providers, though growth in incoming orders and orders on hand was not as strong in January as in the previous month.

The results of the KOF business survey are also consistent with this picture. The widely followed economic harmonic and the previous month.

The results of the KOF business survey are also consistent with this picture. The widely followed economic barometer has been in continuous upward mode since October, and in January topped its medium-term average of 100 with a level of 101.5 points. Overall, the companies were somewhat more optimistic again as regards business development in the coming six months. The prospects for the hospitality industry and other services have brightened further. Positive signals also came from the manufacturing industry (manufacturing and construction). There were downsides in the wholesale and retail sectors, however, but the companies there are hoping that sales will not contract further. An important factor in terms of price developments is that the companies are reckoning with lower wage increases, a trend that has been ongoing since early 2023.

The year starts with inflation falling well below the SNB's target level of 2.0 percent

Inflation receeded to 1.3 percent yoy in January, thus falling to its lowest level since early 2022 and significantly more sharply than projected by the SNB in December. Fears that administrative price adjustment could make for a rebound towards 2 percent have proven unfounded. The core rate has developed along pleasing lines, having fallen to 1.2 percent yoy. This will likely make it increasingly difficult for the SNB to maintain its tight monetary policy until the summer. The SNB reportedly acted as a seller on the FX market; the central bankers are therefore no longer so nervous about importing inflation. As the month progressed, the Swiss franc surrendered its gains from January, and is in the meantime as weak as in mid-December. Unsurprisingly, there was speculation in the markets about a possible key rate cut as early as March – a measure that therefore no longer looks completely out of the question when the SNB's monetary policy committee next meets in March. This is a difficult decision for those concerned, also since they only meet every three months.

Fundamental forecasts*. Switzerland

Interest and exchange rates, Switzerland

	2023	2024	2025		22.02.	зм	6M	12M
GDP	1.2	1.0	1.8	SNB policy rate	1.75	1.75	1.50	1.00
Inflation (CPI)	2.1	1.6	1.4	3M rate	1.60	1.60	1.20	0.90
Unemployment rate ¹	2.0	2.2	2.1	10Y	0.82	0.85	0.80	0.80
Budget balance ²	-0.2	-0.1	-0.3	Spread 10Y Bund	-162	-135	-130	-130
Current account balance ²	9.6	8.4	8.2	EUR in CHF	0.95	0.96	0.97	0.97

^{*} Change vs previous year as percentage; 1 as percentage of the labour force, 2 as percentage of GDP

Sources: Feri, Bloomberg, NORD/LB Macro Research

Japan: Unexpectedly weak GDP figures

Analyst: Tobias Basse

Unexpectedly weak GDP figures

What had in any case been quite a turbulent year closed on a truly dismal note, with unexpectedly weak GDP figures for Q4/2023. After the Japanese economy's very bleak development in Q3, the closing quarter had actually been expected to register a certain counter-movement – an expectation that has proven overoptimistic, however. The figures released showed a rate of change in GDP of -0.1 mom: by classical definition, this means that after two consecutive months of real negative growth the Japanese economy has actually fallen into a technical recession. This is unpleasant news!

Caution the order of the day - better safe than sorry!

This economic weakness likely confirms the view of the monetary policymakers in Tokyo that they are right in maintaining their stance of very hesitantly progressing the still upcoming reorientation of their own strategy. In addition to the collective fear of deflationary tendencies that undoubtedly exists in the country, there is, as is well known, in Japanese society a fundamental aspiration to arrive at decisions as consensually as possible. The Bank of Japan will therefore try to act with extreme caution. The monetary policymakers in Tokyo will probably see the weaker figures recently reported on the development of real economic growth primarily as an indication that even greater sensitivity will be called for when it comes to upping interest rates. Nonetheless, the key interest rate level will likely have to be slowly raised in the summer. That said, the central bank will not be looking to make any aggressive hikes – caution is, after all, the order of the day under the motto 'better safe than sorry'.

Yen not helped by current developments

It goes without saying that these current developments are of no help to the yen. Some observers appear to have been hoping for more (or probably rather for faster) action in the realignment of Japan's monetary policy. Against this background the Japanese currency has come under marked pressure again in the FX segment, with the psychologically important exchange rate mark of JPY 150.00 per USD coming back into focus. This current chart image will likely remain a kind of "snapshot", however. In principle, we can continue reckoning with a stronger yen in the future. However, it would probably be wrong to pin too many hopes on the realignment of monetary policy in the land of the rising sun making for any great tailwind. As already indicated, the Bank of Japan will only wish to act very cautiously when it comes to raising the traditional policy rate level!

Fundamental forecasts*, Japan

	2023	2024	2025
GDP	1.9	0.5	1.1
Inflation	3.3	2.2	1.8
Unemployment rate ¹	2.6	2.5	2.4
Budget balance ²	-5.2	-4.2	-3.7
Current account balance ²	3.5	3.5	3.5

^{*} Change vs previous year as percentage;

Sources: Feri, Bloomberg, NORD/LB Macro Research

Interest and exchange rates, Japan

	22.02.	зм	6M	12M
Key rate	-0.10	-0.10	0.00	0.10
3M rate	0.10	0.10	0.15	0.20
10Y	0.66	0.80	1.00	1.10
Spread 10Y Bund	-178	-140	-110	-100
EUR in JPY	163	156	152	146
USD in JPY	151	147	142	135

 $^{^{\}rm 1}$ as percentage of the labour force; $^{\rm 2}$ as percentage of GDP

China: Beijing contending with weak momentum

Analyst: Valentin Jansen

Industry sentiment with initial signs of stabilization

With the Chinese New Year festivities having ended, 2024 now proceeds under the zodiac sign of the dragon - a mythical creature symbolizing, among other things, growth and determination. Given the economic situation in the Middle Kingdom, both these characteristics would be desirable, since the veritable barrage of bad news has markedly dampened economic sentiment and the situation on the stock markets. Besides the smouldering problems in the real estate sector, with sporadic flare-ups mostly triggered by building contractors facing or indeed doomed to liquidation, there is also the weak trend in domestic consumption – a sector of the economy on whose economic impetus much hope is pinned in the Year of the Dragon. Given the seasonally typical lack of certain market-relevant economic data until mid-March, the sentiment indicators provide particularly important indications in this phase. Having followed an erratically fluctuating course around the crucial threshold of 50 points, notably in 2023, the Caixin Manufacturing PMI is now showing signs of stabilization, remaining for the third month in a row marginally within what can be interpreted as the growth zone, with a level of 50.8 points. While registering a slight uptick in January, the semi-official CFLP Manufacturing PMI nevertheless remained in contraction territory for the fourth consecutive month, and thus behind the expectations of economists surveyed beforehand. Differences between the signals from the two closely related indices have become more frequent, especially in 2023, but the overall trend, namely erratic fluctuation around the expansion threshold, remains the same. Beijing's recent stimulus measures at least appear to be showing initial effects – with a significant upturn in investment in infrastructure of late.

Downtrend in the stock markets halted for now – brief respite or onset of stabilization? After hitting new local lows in recent times, China's stock markets now appear to be acknowledging to a certain extent Beijing's gradually expanded "support offensive". However, the downtrend's respite could be brief, as the coordinated interventions of the so-called "National Team" – consisting of sovereign wealth funds, state-owned companies and financial institutions – do not really focus on fundamentals and the economic outlook by bolstering securities prices. Disappointing economic data could therefore quickly shrink the recent halting gains in confidence in the stock market.

Renminbi ought to benefit from Beijing's interventions and rate cuts in the USA

The weak economic dynamics have been making for increasing deflationary tendencies since as far back as September (CPI level in January: -0.8 percent yoy), with the upshot that the Chinese economy will likely be supported by an expansionary fiscal and monetary policy over the entire year. With the Chinese New Year festivities having ended, Beijing, as expected, has pulled out further stops in the form of a renewed lowering of the five-year key interest rate by the PBOC. The prospects of near-term rate cuts in the USA and Europe can be expected to keep the gradually stabilizing renminbi above the level of 7.00 against EUR & USD.

Fundamental forecasts*, China

	2023	2024	2025
GDP	5.2	4.6	4.5
Inflation	0.3	1.1	1.7
Unemployment rate ¹	5.2	5.2	5.2
Budget balance ²	-6.0	-5.0	-5.0
Current account bal. ²	1.5	1.2	1.1

^{*} Change vs previous year as percentage

Interest and exchange rates, China

	J	,		
	22.02.	зм	6M	12M
Deposit rate	1.50	1.50	1.50	1.50
3M SHIBOR	2.22	2.25	2.25	2.25
10Y	2.41	2.60	2.60	2.60
Spread 10Y Bund	-3	40	50	50
EUR in CNY	7.79	7.58	7.60	7.61
USD in CNY	7.19	7.15	7.10	7.05

Sources: Feri, Bloomberg, NORD/LB Macro Research

 $^{^{\}rm 1}$ as percentage of the labour force; $^{\rm 2}$ as percentage of GDP

Britain: Of recession and movement in the MPC

Analyst: Constantin Lüer

Gradually emerging leeway for the easing cycle

At its last meeting the Bank of England's Monetary Policy Committee (MPC) resolved to hold the Bank Rate unchanged – a decision that was initially also to be expected. The voting of the individual members was in any case more intriguing; although there were once again three dissenting votes, there was one case of a switching of camps. While Megan Greene no longer advocated a rate hike and joined the "neutral" faction, Swati Dhingra actually voted for a rate cut. In the past, she has often voted somewhat countercyclically in the committee and advocated lower key rates. Dhingra has currently a strong focus on the producer prices. Since changes in key interest rates take time to kick in through the various channels of monetary policy, and since inflation in producer prices is already much lower than with consumer prices, she expressed concern that a certain overcompensation could take place and that high interest rates would stifle the economy more than necessary.

UK in a technical recession

The latest data appear to substantiate this consideration. The figures on GDP recently released by the Office for National Statistics indicated negative growth for Q4/23 as well, with a figure of -0.3 percent qoq showing a further downturn compared to the previous quarter's -0.1 percent qoq. Those very same restrictive financing conditions are to a considerable extent – but not exclusively – responsible for this state of affairs. Be that as it may, the inflation data at any rate provide reason for cautious optimism, with January's CPI at -0.6% mom, thus exceeding expectations – or maybe hopes? There remains a downside, however, namely no change in year-on-year inflation, remaining at 4.0 percent. Producer prices have fallen steadily of late, which can undoubtedly be interpreted as positive for the further development of inflation.

Purchasing managers in disagreement about the future

The February PMI indicates ongoing disagreement among the surveyed purchasing managers regarding their expectations for the future in their respective sectors. The producers are maintaining their pessimistic outlook in this context. While having improved by 0.1 points, the index nevertheless remains in the contraction zone, with a level of 47.1 points. Good news definitely looks different – and, unfortunately, is hardly to be found among the service providers either. It can at least be said, however, that the Services PMI did not reflect weakening market expectations and remained at 54.3 points, which in fact corresponds to January's 8-month high. The verbal feedback suggests that falling interest rates have to some extent already boosted confidence in the survey respondents' own service sector, besides which they expect to see the economic engine pick up speed again. This optimism is certainly good for the UK's GDP!

Fundamental forecasts*, Britain

	2023	2024	2025
GDP	0.1	0.5	1.2
Inflation (CPI)	7.3	2.9	2.2
Unemployment rate ¹	4.0	4.7	4.7
Budget balance ²	-5.0	-3.6	-3.0
Current account bal. ²	-2.8	-2.5	-2.4

 $[\]hbox{* Change vs previous year as percentage}\\$

Interest and exchange rates, Britain

	22.02.	зм	6M	12M
Repo rate	5.25	5.25	5.00	4.75
3M rate	#NV	5.20	4.95	4.50
10Y	4.11	3.90	3.85	3.65
Spread 10Y Bund	167	170	175	155
EUR in GBP	0.85	0.87	0.88	0.87
GBP in USD	1.27	1.22	1.22	1.24

¹ as percentage of the labour force as per ILO concept

² as percentage of GDP

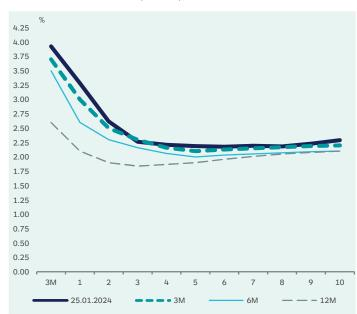
Portfolio strategies Yield curve, Euroland

Yields and forecasts (Bunds/Swap)

Yields	s (in %)	NORD/LB for	recasts for ho	rizons
	22.02.2024	3M	6M	12M
3M	3.95	3.70	3.40	2.50
1Y	3.44	2.80	2.30	2.00
2Y	2.91	2.40	2.10	1.80
3Y	2.62	2.16	1.94	1.80
4Y	2.52	2.06	1.90	1.84
5Y	2.45	2.00	1.90	1.90
6Y	2.43	2.03	1.93	1.95
7Y	2.41	2.05	1.95	1.99
8Y	2.37	2.07	1.97	2.03
9Y	2.39	2.09	1.99	2.07
10Y	2.44	2.10	2.00	2.10
2Y (Swap)	3.26	2.80	2.50	2.20
5Y (Swap)	2.84	2.45	2.30	2.30
10Y (Swap)	2.78	2.50	2.40	2.50

Sources: Bloomberg, NORD/LB Macro Research

Yield curve forecasts (Bunds)



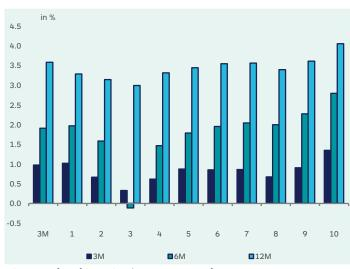
Sources: Bloomberg, NORD/LB Macro Research

Forecasts and total returns

	Total returns	(in %) for horizons	
	3M	6M	12M
3M	0.98	1.92	3.54
1Y	1.32	2.27	3.44
2Y	1.43	2.50	3.81
3Y	1.73	1.58	4.28
4Y	2.21	3.32	4.66
5Y	2.58	3.62	4.85
6Y	2.83	3.95	5.03
7Y	2.90	4.10	5.08
8Y	2.91	4.24	5.04
9Y	3.13	4.52	5.22
10Y	3.67	5.14	5.61

 $Sources: Bloomberg, NORD/LB\ Macro\ Research$

Expected total returns



 $Sources: Bloomberg, NORD/LB\ Macro\ Research$

A total return is the absolute profit from an investment in the time period under consideration, with account being taken of the pro-rata yields plus the price gains or losses to be anticipated on the basis of the forecast yield curve change.

Portfolio strategies International yield curve: 3-month & 12-month horizons

3-month horizon

Expected total	returns (as	percentage	e) in euro		Expecte	ed total returns (as	percentage) in	national curre	ncies
EUR	USD	GBP	JPY	CHF		USD	GBP	JPY	CHF
1.3	3.2	-0.7	4.5	-0.4	1Y	1.1	1.1	0.0	0.4
1.4	2.7	-1.3	4.7	-0.1	2Y	0.6	0.5	0.2	0.8
1.7	3.0	-2.3	4.7	0.0	3Y	0.9	-0.5	0.2	0.8
2.2	3.1	-3.2	4.7	-0.1	4Y	1.0	-1.5	0.3	0.7
2.6	3.0	-3.1	5.0	-0.4	5Y	0.9	-1.4	0.5	0.4
2.8	4.2	-3.9	4.5	-0.4	6Y	2.1	-2.2	0.1	0.4
2.9	2.8	-4.2	4.5	-0.4	7Y	0.7	-2.5	0.0	0.4
2.9	2.7	-3.2	4.3	-0.5	8Y	0.6	-1.5	-0.1	0.3
3.1	2.8	-2.7	4.1	-0.4	9Y	0.7	-0.9	-0.3	0.4
3.7	2.8	-0.4	4.0	-0.8	10Y	0.7	1.3	-0.4	0.0
	EUR 1.3 1.4 1.7 2.2 2.6 2.8 2.9 2.9 3.1	EUR USD 1.3 3.2 1.4 2.7 1.7 3.0 2.2 3.1 2.6 3.0 2.8 4.2 2.9 2.8 2.9 2.7 3.1 2.8	EUR USD GBP 1.3 3.2 -0.7 1.4 2.7 -1.3 1.7 3.0 -2.3 2.2 3.1 -3.2 2.6 3.0 -3.1 2.8 4.2 -3.9 2.9 2.8 -4.2 2.9 2.7 -3.2 3.1 2.8 -2.7	1.3 3.2 -0.7 4.5 1.4 2.7 -1.3 4.7 1.7 3.0 -2.3 4.7 2.2 3.1 -3.2 4.7 2.6 3.0 -3.1 5.0 2.8 4.2 -3.9 4.5 2.9 2.8 -4.2 4.5 2.9 2.7 -3.2 4.3 3.1 2.8 -2.7 4.1	EUR USD GBP JPY CHF 1.3 3.2 -0.7 4.5 -0.4 1.4 2.7 -1.3 4.7 -0.1 1.7 3.0 -2.3 4.7 0.0 2.2 3.1 -3.2 4.7 -0.1 2.6 3.0 -3.1 5.0 -0.4 2.8 4.2 -3.9 4.5 -0.4 2.9 2.8 -4.2 4.5 -0.4 2.9 2.7 -3.2 4.3 -0.5 3.1 2.8 -2.7 4.1 -0.4	EUR USD GBP JPY CHF 1.3 3.2 -0.7 4.5 -0.4 1Y 1.4 2.7 -1.3 4.7 -0.1 2Y 1.7 3.0 -2.3 4.7 0.0 3Y 2.2 3.1 -3.2 4.7 -0.1 4Y 2.6 3.0 -3.1 5.0 -0.4 5Y 2.8 4.2 -3.9 4.5 -0.4 6Y 2.9 2.8 -4.2 4.5 -0.4 7Y 2.9 2.7 -3.2 4.3 -0.5 8Y 3.1 2.8 -2.7 4.1 -0.4 9Y	EUR USD GBP JPY CHF USD 1.3 3.2 -0.7 4.5 -0.4 1Y 1.1 1.4 2.7 -1.3 4.7 -0.1 2Y 0.6 1.7 3.0 -2.3 4.7 0.0 3Y 0.9 2.2 3.1 -3.2 4.7 -0.1 4Y 1.0 2.6 3.0 -3.1 5.0 -0.4 5Y 0.9 2.8 4.2 -3.9 4.5 -0.4 6Y 2.1 2.9 2.8 -4.2 4.5 -0.4 7Y 0.7 2.9 2.7 -3.2 4.3 -0.5 8Y 0.6 3.1 2.8 -2.7 4.1 -0.4 9Y 0.7	EUR USD GBP JPY CHF USD GBP 1.3 3.2 -0.7 4.5 -0.4 1Y 1.1 1.1 1.4 2.7 -1.3 4.7 -0.1 2Y 0.6 0.5 1.7 3.0 -2.3 4.7 0.0 3Y 0.9 -0.5 2.2 3.1 -3.2 4.7 -0.1 4Y 1.0 -1.5 2.6 3.0 -3.1 5.0 -0.4 5Y 0.9 -1.4 2.8 4.2 -3.9 4.5 -0.4 6Y 2.1 -2.2 2.9 2.8 -4.2 4.5 -0.4 7Y 0.7 -2.5 2.9 2.7 -3.2 4.3 -0.5 8Y 0.6 -1.5 3.1 2.8 -2.7 4.1 -0.4 9Y 0.7 -0.9	EUR USD GBP JPY CHF USD GBP JPY 1.3 3.2 -0.7 4.5 -0.4 1Y 1.1 1.1 0.0 1.4 2.7 -1.3 4.7 -0.1 2Y 0.6 0.5 0.2 1.7 3.0 -2.3 4.7 0.0 3Y 0.9 -0.5 0.2 2.2 3.1 -3.2 4.7 -0.1 4Y 1.0 -1.5 0.3 2.6 3.0 -3.1 5.0 -0.4 5Y 0.9 -1.4 0.5 2.8 4.2 -3.9 4.5 -0.4 6Y 2.1 -2.2 0.1 2.9 2.8 -4.2 4.5 -0.4 7Y 0.7 -2.5 0.0 2.9 2.7 -3.2 4.3 -0.5 8Y 0.6 -1.5 -0.1 3.1 2.8 -2.7 4.1 -0.4 9Y 0.7 -0.9

Sources: Bloomberg, NORD/LB Macro Research

Sources: Bloomberg, NORD/LB Macro Research

12-month horizon

	Expected total r	eturns (as	percentage	e) in euro		Expecte	d total returns (as	percentage) in	national curre	encies
	EUR	USD	GBP	JPY	CHF		USD	GBP	JPY	CHF
1Y	3.4	5.0	3.0	11.6	-0.7	1Y	4.8	4.8	0.0	1.1
2Y	3.8	4.1	2.8	11.9	-0.6	2Y	3.9	4.6	0.2	1.2
3Y	4.3	4.8	2.3	11.9	-0.4	3Y	4.6	4.1	0.3	1.4
4Y	4.7	5.2	1.6	12.2	-0.4	4Y	4.9	3.4	0.5	1.4
5Y	4.8	5.4	1.9	12.3	-0.5	5Y	5.1	3.7	0.6	1.3
6Y	5.0	6.9	1.3	11.9	-0.4	6Y	6.7	3.1	0.2	1.4
7Y	5.1	5.5	0.9	11.2	-0.3	7Y	5.3	2.7	-0.3	1.5
8Y	5.0	5.6	1.7	11.3	-0.3	8Y	5.4	3.5	-0.2	1.6
9Y	5.2	6.0	1.9	11.2	-0.8	9Y	5.8	3.7	-0.4	1.0
10Y	5.6	6.5	3.4	10.6	-0.9	10Y	6.3	5.2	-0.9	0.9
101	3.0	0.5	3.4	10.0	-0.9	101	0.3	3.2	-0.9	

 $Sources: Bloomberg, NORD/LB\ Macro\ Research$

Sources: Bloomberg, NORD/LB Macro Research

A total return is the absolute profit from an investment in the time period under consideration, with account being taken of the pro-rata yields plus the price gains or losses to be anticipated on the basis of the forecast yield curve and exchange rate change.

Portfolio strategies Stock market strategy; 3-month, 6-month & 12-month horizons

Levels and performance

	Level		Status	Perform	ance since
Index	as at				
	22.02.2024	Prev. month	Start of year	Prev. month	Start of year
DAX	17,370.45	16,903.76	16,751.64	2.76%	3.69%
MDAX	26,099.76	25,959.00	27,137.30	0.54%	-3.82%
EuroSTOXX50	4,855.36	4,648.40	4,521.44	4.45%	7.39%
STOXX50	4,288.88	4,212.81	4,093.37	1.81%	4.78%
STOXX600	495.10	485.67	478.99	1.94%	3.36%
Dow Jones	39,069.11	38,150.30	37,689.54	1.21%	2.45%
S&P 500	5,087.03	4,845.65	4,769.83	2.81%	4.44%
Nikkei	38,262.16	36,286.71	33,464.17	5.44%	14.34%

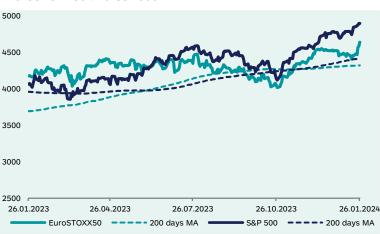
Sources: Bloomberg, NORD/LB Macro Research

Index forecasts

Index	NORD/LB forecast for horizons					
	3M	6M	12M			
DAX	17,200	16,800	17,500			
MDAX	26,100	25,500	26,800			
EuroSTOXX50	4,800	4,650	4,850			
STOXX50	4,300	4,100	4,300			
STOXX600	490	480	490			
Dow Jones	38,500	37,000	37,500			
S&P 500	4,950	4,750	4,850			
Nikkei	38,000	36,500	37,000			

Sources: Bloomberg, NORD/LB Macro Research

EuroSTOXX50 and S&P500



Sources: Bloomberg, NORD/LB Macro Research

Date of going to press for data, forecasts and texts was Friday, 23 February 2024.

The next English issue of Economic Adviser will be appearing on 25 March 2024.

Overview of forecasts

Fundamental forecasts

in %	GDP growth			Rate	Rate of inflation		Unemployment rate ¹			Budgetary balance ²		
	2023	2024	2025	2023	2024	2025	2023	2024	2025	2023	2024	2025
USA	2.5	1.8	1.9	4.1	2.7	2.2	3.6	4.2	4.2	-6.5	-6.0	-6.1
Euroland	0.5	0.5	1.4	5.4	2.3	2.1	6.5	6.6	6.6	-3.2	-2.8	-2.6
Germany	-0.3	0.0	1.2	6.0	2.4	2.2	5.7	5.9	5.7	-2.0	-1.7	-1.0
Japan	1.9	0.5	1.1	3.3	2.2	1.8	2.6	2.5	2.4	-5.2	-4.2	-3.7
Britain	0.1	0.5	1.2	7.3	2.9	2.2	4.0	4.7	4.7	-5.0	-3.6	-3.0
Switzerland	1.2	1.0	1.8	2.1	1.6	1.4	2.0	2.2	2.1	-0.2	-0.1	-0.3
China	5.2	4.6	4.5	0.3	1.1	1.7	5.2	5.2	5.2	-6.0	-5.0	-5.0

Change vs previous year as percentage; 1 as percentage of the labour force (Germany: as per Federal Employment Office definition); 2 as percentage of GDP Sources: Feri. NORD/LB Macro Research

Key interest rates

22.02.24 ЗМ 6M In % 12M USD 5.50 5.50 5.25 5.00 **EUR** 4.50 4.50 4.00 3.25 JPY -0.10 -0.10 0.00 0.10 GBP 5.00 5.25 5.25 4.75 CHF 1.75 1.75 1.50 1.00 CNY 1.50 1.50 1.50 1.50

Sources: Bloomberg, NORD/LB Macro Research

Exchange rates

EUR in	22.02.24	ЗМ	6M	12M
USD	1.08	1.06	1.07	1.08
JPY	163	156	152	146
GBP	0.85	0.87	0.88	0.87
CHF	0.95	0.96	0.97	0.97
CNY	7.79	7.58	7.60	7.61

Interest rates (government bonds)

3M rates			Yields 2Y					Yields 5Y				Yields 10Y				
22.02.	3M	6M	12M	22.02.	3M	6M	12M	22.02.	ЗМ	6M	12M	22.02.	ЗМ	6M	12M	
5.32	5.20	5.00	4.70	4.71	4.25	3.90	3.60	4.33	3.85	3.60	3.50	4.32	3.90	3.70	3.50	
3.95	3.70	3.40	2.50	2.91	2.40	2.10	1.80	2.45	2.00	1.90	1.90	2.44	2.20	2.10	2.10	
0.10	0.10	0.15	0.20	0.06	0.05	0.07	0.10	0.26	0.30	0.38	0.40	0.66	0.80	1.00	1.10	
#NV	5.20	4.95	4.50	4.60	4.98	4.89	4.38	4.15	4.70	4.70	4.22	4.11	3.90	3.85	3.65	
1.60	1.60	1.20	0.90	1.01	0.70	0.70	0.70	0.84	0.80	0.70	0.70	0.82	0.85	0.80	0.80	
2	5.32 3.95 0.10 #NV	5.32 5.20 3.95 3.70 0.10 0.10 #NV 5.20	5.32 5.20 5.00 3.95 3.70 3.40 0.10 0.10 0.15 #NV 5.20 4.95	5.32 5.20 5.00 4.70 3.95 3.70 3.40 2.50 0.10 0.10 0.15 0.20 #NV 5.20 4.95 4.50	5.32 5.20 5.00 4.70 4.71 3.95 3.70 3.40 2.50 2.91 0.10 0.10 0.15 0.20 0.06 #NV 5.20 4.95 4.50 4.60	5.32 5.20 5.00 4.70 4.71 4.25 3.95 3.70 3.40 2.50 2.91 2.40 0.10 0.15 0.20 0.06 0.05 #NV 5.20 4.95 4.50 4.60 4.98	5.32 5.20 5.00 4.70 4.71 4.25 3.90 3.95 3.70 3.40 2.50 2.91 2.40 2.10 0.10 0.10 0.15 0.20 0.06 0.05 0.07 #NV 5.20 4.95 4.50 4.60 4.98 4.89	5.32 5.20 5.00 4.70 4.71 4.25 3.90 3.60 3.95 3.70 3.40 2.50 2.91 2.40 2.10 1.80 0.10 0.10 0.15 0.20 0.06 0.05 0.07 0.10 #NV 5.20 4.95 4.50 4.60 4.98 4.89 4.38	5.32 5.20 5.00 4.70 4.71 4.25 3.90 3.60 4.33 3.95 3.70 3.40 2.50 2.91 2.40 2.10 1.80 2.45 0.10 0.10 0.15 0.20 0.06 0.05 0.07 0.10 0.26 #NV 5.20 4.95 4.50 4.60 4.98 4.89 4.38 4.15	5.32 5.20 5.00 4.70 4.71 4.25 3.90 3.60 4.33 3.85 3.95 3.70 3.40 2.50 2.91 2.40 2.10 1.80 2.45 2.00 0.10 0.10 0.15 0.20 0.06 0.05 0.07 0.10 0.26 0.30 #NV 5.20 4.95 4.50 4.60 4.98 4.89 4.38 4.15 4.70	5.32 5.20 5.00 4.70 4.71 4.25 3.90 3.60 4.33 3.85 3.60 3.95 3.70 3.40 2.50 2.91 2.40 2.10 1.80 2.45 2.00 1.90 0.10 0.15 0.20 0.06 0.05 0.07 0.10 0.26 0.30 0.38 #NV 5.20 4.95 4.50 4.60 4.98 4.89 4.38 4.15 4.70 4.70	5.32 5.20 5.00 4.70 4.71 4.25 3.90 3.60 4.33 3.85 3.60 3.50 3.95 3.70 3.40 2.50 2.91 2.40 2.10 1.80 2.45 2.00 1.90 1.90 0.10 0.15 0.20 0.06 0.05 0.07 0.10 0.26 0.30 0.38 0.40 #NV 5.20 4.95 4.50 4.60 4.98 4.89 4.38 4.15 4.70 4.70 4.22	5.32 5.20 5.00 4.70 4.71 4.25 3.90 3.60 4.33 3.85 3.60 3.50 4.32 3.95 3.70 3.40 2.50 2.91 2.40 2.10 1.80 2.45 2.00 1.90 1.90 2.44 0.10 0.15 0.20 0.06 0.05 0.07 0.10 0.26 0.30 0.38 0.40 0.66 #NV 5.20 4.95 4.50 4.60 4.98 4.89 4.38 4.15 4.70 4.70 4.22 4.11	5.32 5.20 5.00 4.70 4.71 4.25 3.90 3.60 4.33 3.85 3.60 3.50 4.32 3.90 3.95 3.70 3.40 2.50 2.91 2.40 2.10 1.80 2.45 2.00 1.90 1.90 2.44 2.20 0.10 0.10 0.15 0.20 0.06 0.05 0.07 0.10 0.26 0.30 0.38 0.40 0.66 0.80 #NV 5.20 4.95 4.50 4.60 4.98 4.89 4.38 4.15 4.70 4.70 4.22 4.11 3.90	5.32 5.20 5.00 4.70 4.71 4.25 3.90 3.60 4.33 3.85 3.60 3.50 4.32 3.90 3.70 3.95 3.70 3.40 2.50 2.91 2.40 2.10 1.80 2.45 2.00 1.90 1.90 2.44 2.20 2.10 0.10 0.10 0.15 0.20 0.06 0.05 0.07 0.10 0.26 0.30 0.38 0.40 0.66 0.80 1.00 #NV 5.20 4.95 4.50 4.60 4.98 4.89 4.38 4.15 4.70 4.70 4.22 4.11 3.90 3.85	

Sources: Bloomberg, NORD/LB Macro Research

Spreads (bp)

	3M EURIBOR 2Y Bunds					5Y Bunds					10Y Bunds					
	22.02.	3M	6M	12M	22.02.	3M	6M	12M	22.02.	ЗМ	6M	12M	22.02.	3M	6M	12M
USD	138	150	160	220	181	185	180	180	188	185	170	160	188	170	160	140
JPY	-384	-360	-325	-230	-285	-235	-203	-170	-219	-170	-153	-150	-178	-140	-110	-100
GBP	#NV	150	155	200	170	258	279	258	171	270	280	232	167	170	175	155
CHF	131	155	160	225	-291	-240	-210	-180	-245	-200	-190	-190	-244	-220	-210	-210

Sources: Bloomberg, NORD/LB Macro Research

Annex



Contacts at NORD/LB
Dr. Martina Noss
Head of Research
+49 172 512 2742
martina.noss@nordlb.de



Christian Lips
Chief Economist
Head of Macro Research
+49 172 735 1531
christian.lips@nordlb.de



Tobias Basse Macro Research +49 511 361-2722 tobias.basse@nordlb.de



Christian Reuter
Macro Research
+49 152 0412 9316
christian.reuter@nordlb.de



Valentin Jansen Macro Research +49 157 8516 7232 valentin.jansen@nordlb.de



Constantin Lüer Macro Research +49 157 8516 4838 constantin.lueer@nordlb.de

Further contacts

+49 511 9818-9650

Sales	Trading
Institutional Sales	Covereds/SSA
+49 511 9818-9440	+49 511 9818-8040
Sales Sparkassen &	Financials
Regional Banks	+49 511 9818-9490
+49 511 9818-9400	
	Governments
Sales MM/FX	+49 511 9818-9660
+49 511 9818-9460	
	Federal States/Regions
Sales Europe	+49 511 9818-9550
+352 452211-515	
	Frequent Issuers
Sales Asia	+49 511 9818-9640
+65 64 203136	
	Sales Wholesale Customers
Origination & Syndicate	
	Corporate Customers
Origination FI	+49 511 361-4003
+49 511 9818-6600	
	Asset Finance
Origination Corporates	+49 511 361-8150
+49 511 361-2911	
Treasury	
Liquidity Management	
+49 511 9818-9620	

Important legal framework conditions

This Information report (hereinafter referred to as "Material") was drawn up by NORDDEUTSCHE LANDESBANK GIROZEN TRALE ("NORD/LB"). The supervisory authorities in charge of NORD/LB are the European Central Bank ("ECB"), Sonne mannstraße 20. D-60314 Frankfurt am Main, and the Federal Financial Supervisory Authority (Bundesanstalt für Finanzdienstleitungsaufsicht - "BaFin"), Graurheindorfer Str. 108, D-53117 Bonn, and Marie-Curie-Str. 24-28, D-60439 Frankfurt am Main. If this Material has been provided to you by your Sparkasse, this Sparkasse is also subject to supervision by BaFin and, if applicable, also by the ECB. Generally, this Material or the products or services described therein have not been reviewed or approved by the competent supervisory authority.

This Material is addressed exclusively to recipients in Australia, Austria, Belgium, Canada, Cyprus, the Czech Republic, Denmark, Estonia, Finland, France, Germany, Greece, Indonesia, Ireland, Italy, Korea, Luxembourg, the Netherlands, New Zealand, Poland, Portugal, Singapore, Spain, Sweden, Switzerland, the Republic of China (Taiwan), Thailand, the United Kingdom and Vietnam (hereinafter the "Relevant Persons" or "Recipients"). The contents of this Material are disclosed to the Recipients on a strictly confidential basis and, by accepting this Material, the Recipients agree that they will not forward to third parties, copy in whole or in part or translate into other languages, and/or reproduce this Material without NORD/LB's prior writ-ten consent. This Material is only addressed to the Relevant Persons and any persons other than the Relevant Persons must not rely on the information in this Material. In particular, neither this Material nor any copy thereof must be forwarded or transmitted to Japan or the United States of America or its territories or possessions or distributed to any employees or affiliates of Recipients resident in these ju-

This Material is not an investment recommendation/investment strategy recommendation, but customer information solely intended for general information purposes. For this reason, this Material has not been drawn up in consideration of all statutory requirements with regard to the impartiality of investment recommenda-tions/investment strategy recommendations. Furthermore, this Material is not subject to the prohibition of trading before the publication of investment recommendations/investment strategy recom-

This Material have been compiled and are provided exclusively for information purposes. This Material is not intended as an investment incentive. It is provided for the Recipient's personal information, subject to the express understanding, which is acknowledged by the Recipient, that it does not constitute any direct or indirect offer, recommendation, solicitation to purchase, hold or sell or to subscribe for or acquire any securities or other financial instruments nor any measure by which financial instruments might be offered or sold.

All actual details, information and statements contained herein were derived from sources considered reliable by NORD/LB. For the preparation of this Material NORD/LB uses issuer-specific financial data providers, own estimates, company information and public media. However, since these sources are not verified independently, NORD/LB cannot give any assurance as to or assume responsibility for the accuracy and completeness of the information contained herein. The opinions and prognoses given herein on the basis of these sources constitute a non-binding evaluation of NORD/LB. Any changes in the underlying premises may have a material impact on the developments described herein. Neither NORD/LB nor its governing bodies or employees can give any assurance as to or assume any responsibility or liability for the accuracy, adequacy and completeness of this Material or any loss of return, any indirect, consequential or other damage which may be suffered by persons relying on the Material or any statements or opinions set forth in this Material (irrespective of whether such losses are incurred due to any negligence on the part of these persons or otherwise).

Past performances are not a reliable indicator of future performances. Exchange rates, price fluctuations of the financial instruments and similar factors may have a negative impact on the value and price of and return on the financial instruments referred to herein or any instruments linked thereto. In connection with securities (purchase, sell, custody) fees and commissions apply, which reduce the return on investment. An evaluation made on the basis of the historical performance of any security does not necessarily give an indication of its future performance.

Also this Material as a whole or any part thereof is not a sales or other prospectus. Correspondingly, the information contained herein merely constitutes an overview and does not form the basis for an investor's potential decision to buy or sell. A full description of the details relating to the financial instruments or transactions, which may relate to the subject matter of this Material is set forth in the relevant (financing) documentation. To the extent that the financial instruments described herein are NORD/LB's own issues and subject to the requirement to publish a prospectus, the conditions of issue applicable to any individual financial instrument and the relevant prospectus published with respect thereto as well NORD/LB's relevant registration form, all of which are available for downloading at www.nordlb.de and may be obtained, free of charge, from NORD/LB, Friedrichswall 10, 30159 Hanover, shall be solely binding. Any potential investment decision should at any rate be made exclusively on the basis of such (financing) document tation. This Material cannot replace personal advice. Before making~an~investment~decision, each~Recipient~should~consult~an~independent~investment~adviser~for~individual~investment~advice~withrespect to the appropriateness of an investment in financial instru-ments or investment strategies as contemplated herein as well as for other and more recent information on certain investment op-

Each of the financial instruments referred to herein may involve substantial risks, including capital, interest, index, currency and credit risks, political, fair value, commodity and market risks. The financial instruments could experience a sudden substantial deterioration in value, including a total loss of the capital invested. Each transaction should only be entered into on the basis of the relevant investor's assessment of its individual financial situation as well as of the suitability and risks of the investment.

The information set forth in this Material shall supersede all previous versions of any relevant information and refer exclusively to the date as of which this Material has been drawn up. Any future versions of this Material shall supersede this present version. NORD/LB shall not be under any obligation to update and/or review this Material at regular intervals. Therefore, no assurance can be given as to its currentness and continued accuracy.

By making use of this Material, the Recipient shall accept the foregoing terms and conditions.

NORD/LB is a member of the protection scheme of Deutsche Spar-kassen-Finanzgruppe. Further information for the Recipient is set forth in clause 28 of the General Terms and Conditions of NORD/LB or at www.dsgv.de/sicherungssystem.

Additional information for recipients in Australia

NORD/LB IS NOT A BANK OR AN AUTHORISED DEPOSIT TAKING INSTITUTION AUTHORISED UNDER THE BANKING ACT 1959 OF AUSTRALIA, IT IS NOT REGULATED BY THE AUSTRALIAN PRU-DENTIAL REGULATION AUTHORITY.

NORD/LB is not providing personal advice with this Material, and has not considered one or more of the recipient's objectives, financial situation and need (other than for anti-money laundering pur-

Additional information for recipients in Austria

None of the information contained in this Material constitutes a solicitation or offer by NORD/LB or its affiliates to buy or sell any securities, futures, options or other financial instruments or to participate in any other strategy. Only the published prospectus pursuant to the Austrian Capital Market Act should be the basis for any investment decision of the Recipient.

For regulatory reasons, products mentioned in this Material may not being offered into Austria and are not available to investors in Austria. Therefore, NORD/LB might not be able to sell or issue these products, nor shall it accept any request to sell or issues these prodacts, to investors located in Austria or to intermediaries acting on behalf of any such investors.

Additional information for recipients in Belgium

Evaluations of individual financial instruments on the basis of past performance are not necessarily indicative of future results. It should be noted that the reported figures relate to past years.

Additional information for recipients in Canada

This Material has been prepared solely for information purposes in connection with the products it describes and should not, under any circumstances, be construed as a public offer or any other offer (direct or indirect) to buy or sell securities in any province or territory of Canada. No financial market authority or similar regulatory body in Canada has made any assessment of these securities or reviewed this Material and any statement to the contrary constitutes an offence. Potential selling restrictions may be included in the prospectus or other documentation relating to the relevant product.

Additional information for recipients in Cyprus
This Material constitutes an analysis within the meaning of the definition section of the Cyprus Directive D1444-2007-01 (No 426/07). Furthermore, this Material is provided for informational and advertising purposes only and does not constitute an invitation or offer to sell or buy or subscribe any investment product.

Additional information for recipients in Czech Republic There is no guarantee to get back the invested amount. Past performance is no guarantee of future results. The value of investments could go up and down.

The information contained in this Material is provided on a non-reliance basis and its author does not accept any responsibility for its content in terms of correctness, accuracy or otherwise.

Additional information for recipients in Denmark

This Material does not constitute a prospectus under Danish securities law and consequently is not required to be nor has been filed with or approved by the Danish Financial Supervisory Authority as this Material either (i) has not been prepared in the context of a public of-fering of securities in Denmark or the admission of securities to trading on a regulated market within the meaning of the Danish Securi-ties Trading Act or any executive orders issued pursuant thereto, or (ii) has been prepared in the context of a public offering of securities in Denmark or the admission of securities to trading on a regulated market in reliance on one or more of the exemptions from the requirement to prepare and publish a prospectus in the Danish Securities Trading Act or any executive orders issued pursuant thereto.

Additional information for recipients in Estonia

It is advisable to examine all the terms and conditions of the services provided by NORD/LB. If necessary, Recipient of this Material should consult with an expert.

Additional information for recipients in Finland

The financial products described in this Material may not be offered or sold, directly or indirectly, to any resident of the Republic of Finland or in the Republic of Finland, except pursuant to applicable Finnish laws and regulations. Specifically, in the case of shares, those shares may not be offered or sold, directly or indirectly, to the public in the Republic of Finland as defined in the Finnish Securities Market Act (746/2012, as amended). The value of investments may go up or down. There is no guarantee to get back the invested amount. Past performance is no guarantee of future results.

Additional information for recipients in France

NORD/LB is partially regulated by the Autorité des Marchés Financiers for the conduct of French business. Details about the extent of our regulation by the respective authorities are available from us on re-

This Material constitutes an analysis within the meaning of Article 24(1) Directive 2006/73/EC, Article L.544-1 and R.621-30-1 of the French Monetary and Financial Code and does qualify as recommendation under Directive 2003/6/EC and Directive 2003/125/EC.

Additional information for recipients in Greece

The information herein contained describes the view of the author at the time of its publication and it must not be used by its Recipient unless having first confirmed that it remains accurate and up to date at

Past performance, simulations or forecasts are therefore not a reliable indicator of future results. Mutual funds have no guaranteed performance and past returns do not guarantee future performance.

Additional information for recipients in Indonesia

This Material contains generic information and has not been tailored to certain Recipient's specific circumstances. This Material is part of

Additional information for recipients in Ireland

This Material has not been prepared in accordance with Directive 2003/71/EC, as amended, on prospectuses (the "Prospectus Directive") or any measures made under the Prospectus Directive or the laws of any Member State or EEA treaty adherent state that implement the Prospectus Directive or those measures and therefore may not contain all the information required where a document is prepared pursuant to the Prospectus Directive or

Additional information for recipients in Korea

This Material has been provided to you without charge for your convenience only. All information contained in this Material is factual information and does not reflect any opinion or judge ment of NORD/LB. The Material contained in this Material should not be construed as an offer, marketing, solicitation or invest ment advice with respect to financial investment products in this

Additional information for recipients in Luxembourg

Under no circumstances shall this Material constitute an offer to sell, or issue or the solicitation of an offer to buy or subscribe for Products or Services in Luxembourg.

Additional information for recipients in New Zealand

NORD/LB is not a registered Bank in New Zealand. This Material is general information only. It does not take into account your financial situation or goals and is not a personalized financial adviser service under the Financial Advisers Act 2008

Additional information for recipients in Netherlands

The value of your investments may fluctuate. Results achieved in the past do not offer any guarantee for the future (De waarde van uw belegging kan fluctueren. In het verleden behaalde resultaten bieden geen garantie voor de toekomst).

Additional information for recipients in Poland

This Material does not constitute a recommendation within the meaning of the Regulation of the Polish Minister of Finance Regarding Information Constituting Recommendations Concerning Financial Instruments or Issuers thereof dated 19 October 2005.

Additional information for recipients in Portugal
This Material is intended only for institutional clients and may not be (i) used by, (ii) copied by any means or (iii) distributed to any other kind of investor, in particular not to retail clients. This Mate rial does not constitute or form part of an offer to buy or sell any of the securities covered by the report nor can be understood as a request to buy or sell securities where that practice may be deemed unlawful. This Material is based on information obtained from sources which we believe to be reliable, but is not guaranteed as to accuracy or completeness. Unless otherwise stated, all views herein contained are solely expression of our research and analysis and subject to change without notice.

Additional information for recipients in Singapore

This Material is intended only for Accredited Investors or Institu-tional Investors as defined under the Securities and Futures Act in Singapore. If you have any queries, please contact your respective financial adviser in Singapore.

This Material is intended for general circulation only. It does not constitute investment recommendation and does not take into account the specific investment objectives, financial situation or particular needs of the Recipient. Advice should be sought from a financial adviser regarding the suitability of the investment product, taking into account the specific investment objectives, financial situation or particular needs of the Recipient, before the Re cipient makes a commitment to purchase the investment product.

Additional information for recipients in Sweden

This Material does not constitute or form part of, and should not be construed as a prospectus or offering memorandum or an offer or invitation to acquire, sell, subscribe for or otherwise trade in shares, subscription rights or other securities nor shall it or any part of it form the basis of or be relied on in connection with any contract or commitment whatsoever. This Material has not been approved by any regulatory authority. Any offer of securities will only be made pursuant to an applicable prospectus exemption under EC Prospectus Directive, and no offer of securities is being directed to any person or investor in any jurisdiction where such action is wholly or partially subject to legal restrictions or where such action would require additional prospectuses, other offer documentation, registrations or other actions.

Additional information for recipients in Switzerland

This Material has not been approved by the Federal Banking Commission (merged into the Swiss Financial Market Supervisory Authority "FINMA" on 1 January 2009).

NORD/LB will comply with the Directives of the Swiss Bankers As sociation on the Independence of Financial Research, as amended.

This Material does not constitute an issuing prospectus pursuant to article 652a or article 1156 of the Swiss Code of Obligations. This Material is published solely for the purpose of information on the products mentioned in this Material. The products do not qualify as units of a collective investment scheme pursuant to the Federal Act on Collective Investment Schemes (CISA) and are therefore not subject to the supervision by the Swiss Financial Market Supervisory Authority (FINMA).

Additional information for recipients in the Republic of China

This Material is provided for general information only and does not take into account any investor's particular needs, financial status, or investment objectives. Nothing in this Material should be construed as a recommendation or advice for you to subscribe to a particular investment product. You should not rely solely on the Material provided when making your investment decisions. When considering any investment, you should endeavour to make your own independent assessment and determination on whether the investment is suitable for your needs and seek your own professional financial and legal advice.

NORD/LB has taken all reasonable care in producing this Material and trusts that the information is reliable and suitable for your situation at the date of publication or delivery, but no representation or warranty of accuracy or completeness is given. To the extent that NORD/LB has exercised the due care of a good administrator, we accept no responsibility for any errors, omissions, or misstatements in this Material. NORD/LB does not guarantee any investment results and does not guarantee that the strategies employed will improve investment performance or achieve your investment

Additional information for recipients in the UK

NORD/LB is subject to limited regulation by the Financial Conduct Authority ("FCA") and the Prudential Regulation Authority ("PRA"). Details about the extent of our regulation by the FCA and PRA are available from NORD/LB on request.

This Material is a financial promotion. Relevant Persons in the UK should contact NORD/LB's London Branch, Investment Banking Department, Telephone: 0044 / 2079725400 with any queries.

Investing in financial instruments referred to in this Material may expose an investor to a significant risk of losing all of the amount

Editorial deadline: Monday, 26 February 2024, 3:17 PM.

Distribution: 26.02.2024 09:07:06